

CROSS COUNTRY BC

Cross Country Canada – B.C. Division

Minutes and Reports

of the

Annual General Meeting

held

May 12, 2018

at

Kamloops, BC

TABLE OF CONTENTS

CCBC AGM – MAY 12, 2018

AGENDA	4
MINUTES OF THE CCBC AGM	5
CLUB DEVELOPMENT	8
Membership Report 2017-18 Season	
Volunteer Profile – Abbi May	
ATHLETE DEVELOPMENT PROGRAM	15
Skill Development Program Overview	16
Participant Numbers by Zone	17
Teck Regional Camp Program	
Provincial Trip Schedule	19
Provincial Camp Schedule	19
Canadian National Championship Aggregate Awards	
Total Individual Medals at Canadian National Championships	21
Total Individual Para-Nordic Medals at Canadian National Championships	
SKI S'KOOL Program	
BC Team Nominations 2018-19	25
COACHING DEVELOPMENT PROGRAM	
Coaching Certification Statistics	
Provincial & Regional Camp Program	
OFFICIALS DEVELOPMENT PROGRAM	
Officials Technical Delegates / Advisors Statistics	
Officials Courses Details	
Officials Certification Statistics	
CCC Officials Certification Program	40
COMPETITIONS	41
TECK BC Cup Series Aggregate Awards (2017/18)	
TECK BC Championships Club Trophy (2017/18)	46
TECK BC Midget Championships (2017/18)	47
Best Technique Awards	47
RACING ROCKS!	
CCC Licenses	49
Participants in Competitions	
FINANCIALS	
(Deloitte Audit Report numbered separately)	



ANNUAL GENERAL MEETING

Notice is hereby given of the

Annual General Meeting

of Cross Country BC

to be held at

Thompson Rivers University Kamloops, British Columbia

Saturday, May 12, 2018

The meeting will commence at 4:00 PM



Cross Country BC

ANNUAL GENERAL MEETING Kamloops, BC May 12, 2018

AGENDA

- 1. CHAIRPERSONS OPENING REMARKS
- 2. INTRODUCTION OF CLUB DELEGATES
- 3. ADOPTION OF AGENDA
- 4. ACCEPTANCE OF THE 2017 AGM MINUTES Kamloops, May 13, 2017
- 5. BUSINESS ARISING FROM THE MINUTES
- 6. CROSS COUNTRY BC CHAIRPERSON REPORT
- APPROVAL OF BYLAW UPDATES TO COMPLY WITH NEW SOCIETIES ACT
 7.1 Draft Bylaws: <u>http://www.crosscountrybc.ca/sites/default/files/documents/2018DraftBylaws.pdf</u>
- 8. FINANCIAL REPORT

8.1	Financial Statement	2017-18
8.2	Budget	2018-19
8.3	Cross Country BC Auditor	2018-19

- 9. ELECTION OF DIRECTORS
 - 9.1 Director-at-Large
 - 9.2 Director-at-Large
 - 9.3 Director-at-Large
- 10. OTHER BUSINESS 10.1 Date of 2019 CCBC AGM



Cross Country BC

MINUTES OF THE CCBC AGM

Kamloops, BC. May 12, 2018

The meeting was brought to order at 4:05pm. The following were present:

The above also attended the same-day Club Development Workshop, including:

Shane Pearsall

Cross Country Canada CEO

1. CHAIRPERSONS OPENING REMARKS

Reid Carter welcomed everyone to the meeting, referred to all the highlights discussed throughout the Club Development Workshop earlier in the day, and mentioned that the BC cross country ski community has a lot to be proud of.

2. INTRODUCTION OF CLUB DELEGATES

Introductions held during the Club Development Workshop earlier in the day.

3. ADOPTION OF AGENDA

Motion: "That the agenda be accepted as distributed".

Mike Thomas/Brent Hobbs Carried

4. ACCEPTANCE OF MINUTES FROM THE 2017 AGM

Motion: "That the minutes of the 2017 AGM be accepted as presented."

Vesta Giles/John Huybers Carried

5. BUSINESS ARISING FROM THE MINUTES

None

6. CROSS COUNTRY BC CHAIRPERSON REPORT

Reid Carter again referenced all the highlights discussed earlier in the day and thanked staff and volunteers for all their good work.

7. BYLAW UPDATES

The proposed bylaw updates were reviewed.

Motion: "That the updated bylaws be accepted as presented."

Brent Hobbs/ Jim Burbee Carried

8. FINANCIAL REPORT

The 2017/18 Financial Statement was presented and discussed.

The 2018/19 Budget was presented and discussed.

Motion: "That Deloitte remain as CCBC Auditor for 2018/19".

Jim Burbee/Mike Thomas

Carried

9. ELECTION OF DIRECTORS

The Elections were conducted by Reid Carter. The following directors were re-elected, by acclamation:

Director-at-Large – Jeff Sim Director-at-Large – Jim Burbee Director-at-Large – Andrea Stapff

10. OTHER BUSINESS

The date and location of the 2019 Club Development Workshop and AGM will be in Kamloops, tentative May 11th weekend.

11. ADJOURNMENT

Motion: "That the 2018 AGM be adjourned".

Vesta Giles

Adjourned 5:05pm

2017-18 YEAR END REPORT



CROSS COUNTRY BC CLUB DEVELOPMENT

ample Full Service Club Infrastructure

ЩХ	
_	
2	
∞	

		Chair Promotions	Club Website Local Newspaper Radio Brochures • facilities • programs Daily Trail Reports Public Service Announcements
	-	Chair Backcountry Skiing	Cabins/Chalets • construction and maintenance Organized Tours
	Treasurer	Secretary Registrar	Club Records Minutes Minutes Membership Registrar Trail Passes Newsletter Email News Bulletins
		Chair Social Activities	Club Socials New Year's Ski Lantern Ski Club Excursions • to other ski areas • to events • ski tours Year End Wrapup Other
CLUB		Chair Athlete Development	Parents & Tots Ski S'Kool SDP - Burnyrabbit - Jackrabbit - Jackrabbit Tear Rest Fear Programs for Adult Skill Dev. Programs for Adult Skill Dev. Programs Ski Fest - Learn to Loppet Camps Camps
	uos	Chair Fundraising	Bingo Ski Swap Sponsorship Bottle Drives Other
	Chairperson	Chair Event Hosting	Officials Dev. - CCC Officials Dev. - CCC Officials Certification Mentoring Races - Ski - Nuraments - Ski - Club Races - Regional - Cups - Prov/Terr Winter Games - Prov/Terr - Winter Games - Prov/Terr - Winter Games - Prov/Terr - National - Champs - C
		Chair Coaching Development	Local Clinics • ski prep. • technique National Coaching Coaching Coaching Coaching Coaching Coaching Coaching Coaching Coaching - L27 (Dr)- Snow) • L27 (Dr)- Snow) • T27 (Dr)- Snow) • T27 (Dr)- Snow) • T27 (Dr)- Snow) • T27 (Dr)- • T27 (Dr)-
		Chair Trails & Facilities	Trail System - development & maintenance - lit trails Day Lodge - construction maintenance - construction maintenance - grooming & tracksetting Ski Playground Trail Maps Ski Management Management



Membership Report 2017-18 Season

Name of Club	08-09	09-10	10-11	11-12	12-13	13-14	14-15	15-16	16-17	17-18
Arrow Lakes CC Ski Club	33	24	35	29	28	32	24	25	40	41
Bear Mountain CC Ski Club	80	133	132	106	144	162	159	147	84	100
Black Jack CC Ski Club	577	633	719	617	678	727	710	722	716	772
Bulkley Valley CC Ski Club	675	720	698	702	638	606	571	599	539	556
Caledonia Nordic Ski Club	1433	1592	1623	1618	1822	1873	1633	1437	1519	1516
Callaghan Valley CC Ski Club	10	10	10	10	10	10	11	11	11	11
Cariboo Ski Touring Club	362	414	404	402	473	521	505	370	346	308
Castlegar Nordic Ski Club	453	525	657	657	707	849	0	0	0	0
Chetwynd Outdoors Society	0	0	0	0	0	0	0	0	0	13
China Ridge CC Ski Assoc.	59	92	87	87	100	0	0	0	0	0
Clinton Snow Jockey Club	15	21	25	15	10	21	17	18	10	10
Elkford Nordic Ski Club	54	39	39	33	28	67	35	31	42	54
Fernie Nordic Society	175	142	145	219	341	389	573	751	722	840
Fort Nelson CC Ski Club	55	73	32	46	76	67	77	70	30	27
Golden Nordic Ski Club	399	501	561	471	503	604	592	592	620	622
Highland Valley Outdoor Ass'n	24	21	10	10	31	24	26	10	25	23
Hollyburn CC Ski Club	488	522	540	550	600	634	649	483	522	541
Kaslo Nordic Club	0	0	0	10	81	80	111	103	102	86
Kimberley Nordic Ski Club	369	618	753	926	1020	1059	897	1054	1069	1194
Larch Hills Ski Club	969	982	868	946	975	978	968	1041	1032	1061
Mackenzie Nordiques	141	120	150	133	143	142	99	97	116	128
Manning Nordic	0	0	0	0	0	0	0	26	25	21
McKinney Nordic Ski Club	49	49	45	41	48	45	36	47	41	29
Morice Mountain Nordic Ski Club	201	209	170	141	225	188	201	208	213	216
Nechako Nordics	54	73	64	65	69	66	58	53	53	46
Nelson Nordic Ski Club	744	768	673	702	705	800	738	720	784	878
Nickel Plate Cross Country Ski Club	513	552	626	617	611	641	557	559	547	942
Nordic Racers	278	241	319	320	368	280	229	177	266	269
Nordic Wrecks	155	138	132	97	121	120	0	0	0	0
North Thompson Rec Society	60	53	29	14	24	10	10	12	18	12
Omineca Ski Club	300	319	260	277	273	256	276	239	224	224

Name of Club	08-09	09-10	10-11	11-12	12-13	13-14	14-15	15-16	16-17	17-18
100 Mile Nordic Ski Society	87	100	159	157	140	190	135	159	177	183
Overlander Ski Club	448	524	575	516	538	682	605	550	702	837
Revelstoke CC Ski Club	332	356	459	492	499	587	658	685	722	70 ⁻
Sea to Sky Nordics Ski Club	143	54	65	78	111	122	211	187	354	114
Skmana Ski Club	57	39	86	97	80	88	10	11	10	1
Snow Valley Nordic Ski Club	199	251	301	360	343	328	324	331	354	38
Sovereign Lake Nordic Club	1458	1430	1606	1673	1594	1709	1681	1612	1652	180
Spud Valley Nordic Association	85	100	116	106	89	104	120	117	92	7
Stikine Nordic CC Ski Club	15	0	0	0	0	0	0	0	0	
Strathcona Nordic Ski Club	466	406	402	431	490	461	400	322	446	39
Sun Peaks Nordic Club	0	0	0	0	153	121	99	63	107	7
Sunset Ridge Ski Society	24	16	10	29	10	10	10	72	99	15
Telemark Nordic Club	963	939	1003	994	988	1071	1077	1038	1177	112
Tetrahedron Outdoor Club	35	209	225	230	236	212	164	122	120	12
Toby Creek CC Ski Club	93	223	213	156	165	306	280	257	294	27
UBC Nordic Ski Club	10	10	11	10	14	19	14	0	10	
Valhalla Hills Nordic Ski Club	10	10	15	42	39	53	39	46	67	7
Vancouver Skiers Touring Club	192	201	229	191	198	179	194	240	216	24
Wells Gray Outdoor Club	135	108	141	110	138	156	104	110	119	10
Whiskey Jack Nordic Ski Club	76	64	87	71	69	91	102	116	131	11
Whistler Nordic Ski Club	275	265	273	269	222	158	163	130	229	24
Williams Lake CC Ski Club	207	209	141	142	198	213	214	214	204	15
Wolverine Nordic Association	73	0	0	0	0	0	0	0	0	
Yellowhead Outdoor Rec. Assoc.	10	10	0	0	0	0	0	0	0	
Yellowhead Ski Club	30	38	73	83	48	34	35	64	32	3
Fotals-includes duplicates	14148	15146	15996	16098	17214	18145	16401	16048	17030	1777
Totals – Unique Membership	14148	15146	15996	16098	17214	18145	16401	15927	16857	1767

★ NOTE: 2015-16 reporting was able to separate duplicate memberships.

Total number of clubs:								
2017 - 18	49							
2016 - 17	50							
2015 - 16	48							
2014 - 15	48							
2013 - 14	50							
2012 - 13	51							
2011 - 12	50							
2010 - 11	49							
2009 - 10	50							
2008 - 09	52							

Volunteer Profile – Abbi May

Cross Country Canada 2018 Volunteer of the Year Award

Abbi started her cross-country skiing career as a young child in Deep River, Ontario. Growing up, she did a lot of skiing in the bush near her family home. She also raced as a member of the very strong Deep River Cross Country Ski Club. Her highlights as an athlete included two 4th place finishes at the Junior National Championships in the late 80's. She continued ski racing through university (winning the OUAA championships) and into her adult life.

After moving to Salmon Arm, BC in 2005, Abbi became more and more involved in coaching and club development within the Larch Hills Nordic Society. Her coaching roles have included ...

- (1) <u>Bunnyrabbit and Jackrabbit Coach</u>: With small children of her own, becoming a coach within the Bunnyrabbit and Jackrabbit program was a natural first step. Abbi was a Bunnyrabbit and Jackrabbit coach from 2005 through to 2010.
- (2) <u>Junior Ski Team Coach</u>: Abbi began as a coach on the Junior Ski team in 2010 and has been coaching the team since then. She has coached a variety of age groups. The last few seasons, she has been the Lead coach for the Midget-aged group. She has also been involved in coaching the older athletes. She helps coach their weekly strength sessions (making use of her professional training as a physiotherapist). She has also been the club's head coach for the team attending National Championships for past four seasons.
- (3) <u>Para-Nordic Coach</u>: In 2016, an accident in high-school shop class left 15 year old Larch Hills athlete Natalie Wilkie with a significant hand injury. Although Natalie continued skiing as an ablebodied athlete, her injury qualified her to compete in para-nordic events, and Abbi stepped up immediately to help guide her through this new athletic landscape. To say this coach/athlete partnership has been a success would be an understatement. Natalie won a medal at the Nationals (able-bodied) in her first year back after her injury, and, this past season, she won three medals gold, silver and bronze at the Paralympics in Pyeongchang, Korea! As Natalie's personal coach Abbi played a key role in guiding her through her training and helping her with both her able-bodied and para-nordic racing. Abbi has now become quite active within the paracommunity, taking coaching courses and attending various training camps and races along with Natalie.
- (4) <u>Provincial Coaching Roles:</u> While most of Abbi's coaching has been at the club level, she has also been active within the provincial coaching community. She has helped coach at a variety of regional and provincial-level training camps (BC Talent Squad, BC Development Squad and BC Team). She also coached the Okanagan zone team at the 2014 BC Winter Games. Most recently, Abbi was a support coach on BC's B-Tour trip to Austria, Italy and Germany. She was one of only a few female coaches/wax technicians from any nation to attend these events.

Abbi has also been actively involved in a wide variety of non-coach roles within the Larch Hills Nordic Society.

(1) <u>SDP Programmer</u>: After gaining experience as a coach, Abbi took over the role of SDP Programmer for the Larch Hills program (from 2007 to 2010). The Larch Hills SDP program

typically had around 100 and 130 children during that time period. Abbi spearheaded a number of new initiatives, including the purchase of a set of skate skis for use by Jackrabbit kids just beginning to learn how to skate ski.

- (2) Junior Ski Team Head Coach: When Phil Wallensteen (a long-time builder of the Larch Hills junior racing team) stepped aside as head coach in 2014, Abbi jumped into the role with enthusiasm. She has been leading the club's junior race team since then. Over the years, the race team has grown steadily (from roughly 30 athletes 10 years ago to 110 athletes this past season). Abbi (and Phil before her) have established a very inclusive environment that encourages participation from skiers with a wide range of abilities. The club has had great competitive success, winning the BC Club Championship trophy 7 of the last 8 years.
- (3) <u>Larch Hills Nordic Society Board Member:</u> Abbi has been a member of the LHNS board since becoming a Director in 2007. Her main role has been to provide oversight on issues related to programs (e.g., SDP, Race Team, Adventure program, lessons), but she is also involved in decision making with respect to operations, trail development and (most recently) the building of the new chalet.
- (4) <u>Reino Keski-Salmi Loppet Committee:</u> Abbi has been involved with the Loppet organization for a number of years. One of many cogs in a large organization, she has been responsible for making arrangements with a variety of community sponsors.

Throughout Abbi's years of involvement with the Larch Hills Nordic Society, a few key factors have made her an incredibly valued member of the local ski community.

- Love of Skiing It is abundantly clear to all those around her that this is why she is out there. There is no greater motivation than simply enjoying the activity.
- Sport for All Whether it is Bunnyrabbits or Junior Race Team, she has continued a philosophy that the club is for all those who would like to participate. No matter how rich or poor, how naturally gifted or otherwise, there is a spot in the LHNS for all those who would like to join.
- Wholesomeness There are many occasions where coaches make challenging decisions. Abbi's philosophy has very much been about "doing the right thing". A recent example is her push to reduce the usage of high-fluoro waxes within our domestic races, which has been received quite positively throughout BC.

In addition to the above Abbi is busy year-round with coaching and volunteering for activities/sports that provide cross-training benefits to club members. Five years ago in April, when most coaches get a bit of a break, Abbi and another mother from the Larch Hills racing team started a trail running series called Wild Soles. This was four Monday night races held on different running trails around Salmon Arm. These family-oriented events have been very popular with more than 150 participants attending on some nights, many of whom are members of ski team families. Abbi also helped get orienteering started in Salmon Arm by organizing events. Again, the participants in these events are mostly ski team families.

Testimonials

Phil Wallensteen, former LHNS Head Coach

"Abbi is a great role model for the girls on the ski team. She sets a great example with her enthusiasm for sports and the outdoors, her leadership skills, her fitness, and the hours and hours of volunteer time she puts into the club and ski team.

Abbi has organized waxing nights for mothers of the ski racers so that they know how to wax their kids skis if necessary. This has led to mothers being part of our waxing team at races and sets a good example for the girls on our team."

Chris Manhard, CCBC Provincial Coach

Last season Abbi became the first female coach from BC to ever go on a B-Tour to Europe. Even though this was her first time doing a trip at this level, she handled it like a pro. She dug in and worked hard on all aspects of her assignment, from wax technician to coach. Abbi is a big asset to the coaching community in her club and province.

Duncan Moore (LHNS Club Chair) and Randi Ostby (LHNS Club Coach)

Abbi is a dedicated member of the Larch Hills Nordic Society and exemplifies the club culture of volunteerism and community involvement. She is passionate about cross country skiing, and has contributed to growth of this sport in our community in so many ways. She is a parent, a coach, and a board member who gives freely of her time, her skills, and her knowledge. She is the Head Coach of the Larch Hills Junior Race Team, one of the largest Junior race programs in Canada. In contrast to most other Canadian programs of this size (over 100 skiers) this is an unpaid position. Although supported by a strong group of volunteer coaches, Abbi takes on a lot of administrative and organizational duties that can be tedious and time consuming. She works tirelessly to make sure that what needs to be done gets done and is very modest about her accomplishments.



CROSS COUNTRY BC ATHLETE DEVELOPMENT PROGRAM

Skill Development Program Overview

SKILL DEVELOPMENT PARTICIPANT ENROLLMENT											
Year	08-09	09-10	10-11	11-12	12-13	13-14	14-15	15-16	16-17	17-18	
Northern Zone	608	649	565	627	751	768	668	674	623	825	
Coast Zone	573	627	599	627	633	612	681	551	683	454	
Okanagan Zone	600	646	645	566	633	702	676	646	801	528	
Kootenay Zone	228	217	261	311	369	403	421	411	448	717	
Total Participation	2009	2139	2070	2131	2386	2485	2446	2282	2555	2524	

SKILL DEVELOPMENT PROGRAM CLUB ENROLLMENT

Year	08-09	09-10	10-11	11-12	12-13	13-14	14-15	15-16	16-17	17-18
Northern Zone	11	11	11	10	11	11	10	11	12	12
Coast Zone	6	6	6	6	6	6	6	6	6	6
Okanagan Zone	8	8	8	7	8	8	8	8	8	8
Kootenay Zone	5	6	6	8	8	8	8	7	9	9
Total Participation	30	31	31	31	33	33	32	32	35	35

Participant Numbers by Zone

Northern Zone	08-09	09-10	10-11	11-12	12-13	13-14	14-15	15-16	16-17	17-18	
Bear Mountain Nordic	14	27	18	22	38	34	36	35	20	15	
Bulkley Valley CC Ski Club	97	101	83	111	98	111	112	111	110	102	
Caledonia Nordic Ski Club	197	217	192	200	242	252	224	231	204	172	
Cariboo Ski Touring Club	49	28	27	50	67	89	61	60	38	44	
Mackenzie Nordiques	29	30	42	27	27	20	13	15	7	7	
Morice Mtn Nordic Ski Club	31	36	28	0	36	35	0	35	31	24	
Nechako Nordics	46	58	48	52	57	52	37	31	32	33	
Omineca Ski Club	68	54	43	65	65	53	60	44	44	47	
100 Mile Nordic Ski Society	15	23	29	36	28	36	29	11	13	20	
Snow Valley Nordic Ski Club	33	40	36	41	58	48	55	62	67	60	
Whiskey Jack Ski Club	0	0	0	0	0	0	0	0	17	27	
Williams Lake CC Ski Club	29	35	19	23	35	38	41	39	40	31	
Total Participants	608	649	565	627	751	768	668	674	623	582	
Total Clubs	11	11	11	10	11	11	10	11	12	12	
Coast Zone	08-09	09-10	10-11	11-12	12-13	13-14	14-15	15-16	16-17	17-18	
Hollyburn CC Ski Club	217	238	237	226	236	244	257	188	221	222	
Spud Valley Nordics	59	82	88	86	70	80	87	82	63	55	
Sea to Sky Nordic Ski Club	55	25	28	42	56	61	91	105	117	103	
Strathcona Nordic Ski Club	143	125	117	120	127	128	106	71	124	115	
Tetrahedron Outdoor Club	11	68	48	60	57	49	54	36	77	85	
Whistler Nordic Ski Club	88	89	81	93	87	50	86	69	81	105	
Total Participants	573	627	599	627	633	612	681	551	683	685	
Total Clubs	6	6	6	6	6	6	6	6	6	6	
Okanagan Zone	08-09	09-10	10-11	11-12	12-13	13-14	14-15	15-16	16-17	17-18	
Barriere Outdoor Club	37	35	11	0	0	0	0	0	0	0	
Larch Hills Nordic Society	137	150	137	147	172	175	197	147	217	209	
Nickel Plate CC Ski Club	57	53	71	60	65	76	65	70	73	78	
Overlander Ski Club	68	83	75	31	42	53	49	44	58	66	
Revelstoke Nordic Ski Club	61	82	92	70	82	83	78	90	94	83	
Sovereign Lake Nordic Club	122	114	122	120	108	117	97	111	122	120	
Sun Peaks Nordic Club	0	0	0	0	17	24	29	26	24	24	
Telemark Nordic Club	92	107	114	116	130	147	137	136	175	170	
Wells Gray Outdoors Club	26	22	23	22	17	27	24	22	38	27	
Total Participants	600	646	645	566	633	702	676	646	801	777	
Total Clubs	8	8	8	7	8	8	8	8	8	8	

Kootenay Zone	08-09	09-10	10-11	11-12	12-13	13-14	14-15	15-16	16-17	17-18
Black Jack CC Club	76	42	65	69	72	72	82	89	91	101
Fernie Nordic Society	24	17	27	51	72	86	66	68	63	80
Golden Nordic Ski Club	39	37	42	23	17	17	33	40	39	52
Valhalla Hills Nordic Club	0	0	0	20	23	29	23	29	33	26
Kaslo Nordic Ski Club	0	0	0	5	23	32	49	0	37	21
Kimberley Nordic Ski Club	0	23	37	49	62	46	45	63	60	69
Nelson Nordic Ski Club	58	62	49	54	54	69	57	57	57	67
Sunset Ridge Ski Society	0	0	0	0	0	0	0	0	10	7
Toby Creek Nordic Ski Club	31	36	41	40	46	52	66	65	58	57
Total Participants	228	217	261	311	369	403	421	411	448	480
Total Clubs	5	6	6	8	8	8	8	7	9	9

Teck Regional Camp Program

DATE	REGION	COMMUNITY	HOST CLUB	CCBC COACH	F	М	TOTAL
May 5 – 7	Coast VI	Mt. Washington	Strathcona	Andrea Stapff	25	33	58
Sep 15-17	Okanagan	Revelstoke	Revelstoke	Matt Smider	48	27	75
Sep 15-17	Coast	Whistler	Hollyburn	Jake Weaver	25	18	43
Sep 29 –Oct 1	Kootenay	Kimberley	Kimberley	Frank Ackermann	24	19	43
Sep 29 –Oct 1	Northern	Prince George	Caledonia	Chris Manhard	17	14	31
Sep 30 – Oct 1	Coast VI	Courtenay	Strathcona	Andrea Stapff	20	29	49
Oct 13-15	Okanagan	Kelowna	Telemark	Adam Elliot	9	19	28
Nov 17-19	Okanagan	Vernon	Telemark	Adam Elliot	23	15	38
Nov 17-19	Coast	Whistler	Whistler	Maria Lundgren	21	20	41
Nov 24-26	Okanagan	Vernon	Revelstoke	Matt Smider	22	16	38
Nov 24-26	Kootenay	Invermere	Toby Creek	Graham Maclean	14	14	28
Dec 15-17	Northern	Smithers	Bulkley Valley	Lisa Perry	39	32	71
Dec 27-30	Coast VI	Mt. Washington	Strathcona	Andrea Stapff	24	37	61

TOTAL REGIONAL CAMP PARTICIPATION

604

Provincial Trip Schedule

DATE	EVENT	COMMUNITY	HOST CLUB	CCBC COACH	F	м	TOTAL
Jul 26-Aug 14	Sweden Camp	various	n/a	Chris Manhard	3	3	6
Jan 3-10	World JR/U23 Trials	Mt St Anne	Mt St Anne	Chris Manhard	7	9	16
Feb 11-26	European B-Tour	various	various	Chris Manhard	7	5	12

Provincial Camp Schedule

САМР	DATE	COMMUNITY	F	М	TOTAL
BCST/BCDS Spring Camp	May 18-22	Whistler	17	20	37
BCTS June Camp	June 1-4	Whistler	22	22	44
Haig Glacier Camp	Jul 3-11	Canmore	6	9	15
Haig Glacier Camp	Jul 24-Aug 1	Canmore	14	7	21
BCST/BCDS CVTC Summer Camp	Aug 27-Sep 2	Whistler	12	12	24
BCTS Fall Dryland Camp	Aug 31-Sep 3	100 Mile House	15	20	35
BCST/BCDS Fall Dryland Camp	Sep 20-24	Revelstoke	23	17	40
BCST/BCDS Whistler Snow Camp	Nov 8-13	Whistler	11	7	18
BCTS Fall Snow Camp	Nov 9-13	Vernon	23	21	44

TOTAL PROVINCIAL CAMP PARTICIPATION

278

Canadian National Championship Aggregate Awards

2018 Haywood Nationals Individual Aggregates:

1st 1st	1999 2001	Kaia Andal (Caledonia Nordic Ski Club) Molly Miller (Black Jack Cross Country Ski Club)	7th 7th 7th	2002 1997 2003	Stephen Lamon (Strathcona Nordic Ski Club) Katie Weaver (Hollyburn Cross Country Ski Club) Nelson Luxmoore (Revelstoke Nordic Ski Club)
2nd 2nd	1998 2001	Annika Richardson (Hollyburn Cross Country Ski Club) Joe Davies (Whistler Nordic Ski Club)	7th	2003	Emily Macleod (Revelstoke Nordic Ski Club)
2nd	2000	Benita Peiffer (Whistler Nordic Ski Club)	8th	2002	Mia Recknell (Bulkley Valley Cross Country Ski Club)
2nd	2002	Marielle Ackermann (Kimberley Nordic Ski Club)	8th	2003	Jaclyn Elliott (Revelstoke Nordic Ski Club)
2nd	2003	Lucas Sadesky (Sovereign Lake Nordic Club)	<i>8</i> th 8th	2002 2000	Connor Hobbs (Telemark Nordic Club) Kate Granstrom (Revelstoke Nordic Ski Club)
3rd	1999	Anna Goodwin (Hollyburn Cross Country Ski Club)			
3rd	1998	Hannah Mehain (Sovereign Lake Nordic Club)	9th	2001	Erik Brosch (Revelstoke Nordic Ski Club)
3rd	2002	Jasmine Drolet (Black Jack Cross Country Ski Club)	9th	2001	Rachel Bates (Larch Hills Nordic Society)
3rd	2000	Alana Brittin (Revelstoke Nordic Ski Club)	9th	2002	Emma Wong (Strathcona Nordic Ski Club)
3rd	2000	Michael Murdoch (Whistler Nordic Ski Club)			
3rd	2001	Cole Turner (Telemark Nordic Club)			
3rd	2003	Marlie Molinaro (Whistler Nordic Ski Club)			
3rd	2003	Gregor Graham (Telemark Nordic Club)			
4th	2000	Beth Granstrom (Revelstoke Nordic Ski Club)			
4th	U23	Gareth Williams (Telemark Nordic Club)			
4th	2001	Mila Wittenberg (Whistler Nordic Ski Club)			
4th	2003	Torin Andrews (Sovereign Lake Nordic Club)			
4th	2000	Ian Williams (Telemark Nordic Club)			
5th	1999	Tallon Noble (Strathcona Nordic Ski Club)			
5th	2001	Quinn Morgan (Kimberley Nordic Ski Club)			
5th	2000	Elizabeth Elliot (Revelstoke Nordic Ski Club)			
5th	2002	Maggie Rodwell (Larch Hills Nordic Society)			
5th	1999	Jenna Sim (Telemark Nordic Club)			
5th	2003	Damien Georgyev (Caledonia Nordic Ski Club)			
6th	2000	Remi Drolet (Black Jack Cross Country Ski Club)			
6th	2002	Gabe Gledhill (Strathcona Nordic Ski Club)			
6th	2003	lan Meyer (Telemark Nordic Club)			
6th	2000	Paige Latta (Sovereign Lake Nordic Club)			
6th	U23	Thomas Hardy (Telemark Nordic Club)			
6th	2002	Maggie Beckner (Larch Hills Nordic Society)			

Total Individual Medals at Canadian National Championships

YEAR	1ST	2ND	3RD	TOTAL MEDALS
1995	3	4	3	10
1996	1	6	2	9
1997	5	3	3	11
1998	2	4	1	7
1999	4	3	3	10
2000*	0	6	3	9
2001	1	4	3	8
2002	0	0	4	4
2003	2	1	3	6
2004	0	3	3	6
2005	1	1	1	3
2006	0	0	0	0
2007	0	3	2	5
2008	2	2	7	11
2009	2	9	1	12
2010	6	5	1	12
2011	6	5	1	12
2012	9	4	4	17
2013	8	4	4	16
2014	4	1	5	10
2015	9	6	7	22
2016	7	10	8	25
2017	9	3	9	21
2018	8	5	14	27

* indicates the year Canadian Junior Championship changed to Canadian Championships

Total Individual Para-Nordic Medals at Canadian National Championships

YEAR	1ST	2ND	3RD	TOTAL MEDALS	# OF IND. MEDAL WINNERS
2006	4	1	0	5	3
2007	4	4	2	10	5
2008	3	7	4	14	5
2009	0	0	0	0	0
2010	0	0	0	0	0
2011	1	1	1	3	3
2012	0	0	0	0	0
2013	3	4	5	12	5
2014	0	0	0	0	0
2015	8	2	3	13	13
2016	8	1	0	9	9
2017	4	1	1	6	2
2018	1	1	3	5	2

Eastern Canadian Championships (designated by CCC as Canadian National Para Championships)

SKI S'KOOL Program

Number of students in the Ski S'Kool Program that fit the below criteria:

- ✓ A "Learn to Ski" program for elementary school age children (grades 1-7).
- ✓ The program is managed by a CCBC club and is delivered by "club" coaches.
- The program is held at the club facility or at the commercial (or other) facility used by the club to deliver its other programs.
- ✓ A minimum of 2 sessions per school per season

	Name of CCBC Club	Community	School District	# of Student Visits
1	100 Mile Nordic Ski Society	100 Mile House	SD#27	472
2	Black Jack Ski Club	Rossland	SD#20	340
3	Bulkley Valley CC Ski Club	Smithers	SD#54	1856
4	Caledonia Nordic Ski Club	Prince George	SD#57	2015
5	Cariboo Ski Touring Club	Quesnel	SD#28	1436
6	Golden Nordic Ski Club	Golden	SD#6	570
7	Kimberley Nordic Club	Kimberley	SD#6	293
8	Nechako Nordic Ski Club	Vanderhoof	SD#91	495
9	Nelson Nordic Ski Club	Nelson	SD#8	2183
10	Revelstoke Nordic Ski Club	Revelstoke	SD#19	402
11	Sovereign Lake Nordic Club	Vernon	SD#22,23 & 83	2618
12	Strathcona Nordic Ski Club	Courtenay	SD#71 &72	2584
13	Telemark Ski Club	Kelowna/West Kelowna	SD#23	3800
14	Toby Creek Nordic Ski Club	Invermere / Windermere	SD#6	678
15	Nickel Plate Cross Country Ski Club	Penticton	SD#67, 53, 93	1617
16	Omineca Ski Club	Burns Lake	SD#91	900
17	Overlander Ski Club	Kamloops	SD#73, 58	1500
			TOTAL	23,759

Schools that participated in each School District (SD):

School	Name of School(s)
District	
SD#27	100 Mile Elementary, 108 Mile Elementary, Forest Grove Elementary, Horse Lake Elementary, Lac La Hache
SD#20	Rossland Summit School, Seven Summits Centre for Learning
SD#54	Muheim, St Joseph's, Bulkley Valley Christian School, Walnut Park, Telkwa
SD#57	Spruceland, Ecole Lac des Bois, Wildings Homeschool Group, Ron Brent, Ecole College Heights, Cedars Christian, Westwood, Hart Highlands, Polaris Montessori, Harwin, Ecole Franco Nord, Pinewood, Edgewood, Glenview, Ecole Heather Park, Blackburn, Foothills, Immaculate Conception
SD#28	Williams Lake, Voyageur, Carson, Bouchie Lake, North Cariboo Christian, Parkland, St. Ann's Christian, Lakeview, Dragon Lake, Nazko
SD#6	Windermere Elementary, Eileen Madson, Edgewater, Lady Grey, Nicholson, Alexander Park
SD#6	Windermere Valley Elementary, Eileen Madson Elementary, Edgewater
SD#91	Northside Christian School, Mapes Elementary, Sinkut View, Evelyn Dickson, W.L. McLeod, Ecole des Septs- Sommets
SD#8	Blewett, Brent Kennedy, Ecole des Sentiers-Alpins, Kaslo, Nelson Waldorf, Rosemont, South Nelson, St Josephs, Winlaw, Redfish, Trafalgar, Wildflower, Yuqan Nukiy, Nelson Christian Community School
SD#19	Columbia Park Elementary, Mt. Begbie Elementary, Arrow Heights Elementary
SD#22, 23	Aberdeen Hall, Bearisto, Coldstream, Falkland, Fulton, Hillview, Highland Park, Harwood, Inglis,
& 83	Kalamalka, Kidston, Lavington, Okanagan Landing, Oyama, Silver Star, Spring Valley, Vernon Christian, V-Learn, Vernon Secondary, Salmon Arm, Len Wood, Lavington, Ecole Casorso, Anne Mcclymont, Mount Boucherie, Watson Road, North Glenmore, Glenmore, Hudson Road, Mar Jok, Constable Neil Bruce, Shannon Lake, Rose Valley, George Pringle, St Joseph, Chute Lake, Dorothea Walker, Lans au Sable
SD#71 &	Royston, Ecole Robb Road, Huband, Miracle Beach, Ecole Puntledge Park, NIDES, Airport,
72	Mer et Montage, Georgia Park, Au Coeur de l'isle, Saltwater, Arden, Aspen, Ecole deux Mondes, Heritag Christian, Cumberland
SD#6	Windermere Valley Elementary, Eileen Madson Elementary, Edgewater
SD#67, 93 & 53	Carmi, Columbia, Concordia Lutheran, Giant's Head, Holy Cross, Home Learners, Kaleden, Naramata, Parkway, Pent. Christian, Queen's Park, Trout Creek, Uplands, West Bench, Wiltse, Ecole Entre Lacs, Similkameen
SD#73	Arther Hatton, Beattie, Bert Edwards, Brock, Dallas, Dave Thompson, South Sahali, St Anne's Academy, Ecole Lloyd George, Stuart Wood, Marion Schilling, Pacific Way, Parkcrest, McGowan, Raleigh, Dallas, Logan Lake, Juniper, Summit, Dufferin, Aberdeen.
SD#58	Bench, Nicola Canford

BC Team Nominations 2018-19

BC Ski Team

Alana Brittin (*Revelstoke Nordic Ski Club*) Alexander McDonald (*Telemark Nordic Club*) Anna Goodwin (*Hollyburn Cross Country Ski Club*) Annika Richardson (*Hollyburn Cross Country Ski Club*) Benita Peiffer (*Whistler Nordic Ski Club*) Beth Granstrom (*Revelstoke Nordic Ski Club*) Cole Turner (*Telemark Nordic Club*) Elizabeth Elliot (*Revelstoke Nordic Ski Club*) Gabe Gledhill (*Strathcona Nordic Ski Club*) Gareth Williams (*Telemark Nordic Club*) Hannah Mehain (*Sovereign Lake Nordic Club*) Ian Williams (*Telemark Nordic Club*) Jasmine Drolet (*Black Jack Cross Country Ski Club*) Jenna Sim (*Hollyburn Cross Country Ski Club*) Joe Davies (*Whistler Nordic Ski Club*) Julien Locke (Black Jack Cross Country Ski Club) Kaia Andal (Caledonia Nordic Ski Club) Kate Granstrom (Revelstoke Nordic Ski Club) Katie Weaver (Hollyburn Cross Country Ski Club) Maggie Rodwell (Larch Hills Nordic Society) Marielle Ackermann (Kimberley Nordic Ski Club) Mia Recknell (Bulkley Valley Cross Country Ski Club) Michael Murdoch (Whistler Nordic Ski Club) Mila Wittenberg (Whistler Nordic Ski Club) Molly Miller (Black Jack Cross Country Ski Club) Quinn Morgan (Kimberley Nordic Ski Club) Paige Latta (Sovereign Lake Nordic Club) Remi Drolet (Black Jack Cross Country Ski Club) Tallon Noble (Strathcona Nordic Ski Club)

BC Development Squad

Amelia Wells (Strathcona Nordic Ski Club) Calvin Hepburn (Larch Hills Nordic Ski Society) Claire Van Bergeyk (Larch Hills Nordic Ski Society) Clara Hardy (Sovereign Lake Nordic Club) Connor Hobbs (Telemark Nordic Club) Damien Georgyev (Caledonia Nordic Ski Club) Emily Macleod (Revelstoke Nordic Ski Club) Emily Macleod (Revelstoke Nordic Ski Club) Erik Brosch (Revelstoke Nordic Ski Club) Fred Albrechtson (Nickel Plate Cross Country Ski Club) Gregor Graham (Telemark Nordic Club) Hanneli Ladyman (Overlander Ski Club) Ian Mayer (Telemark Nordic Club) Ian Oliphant (Sovereign Lake Nordic Club) Jaclyn Elliott (Revelstoke Nordic Ski Club) Jesse Smids (Bulkley Valley Cross Country Ski Club) Kolibri Drobish (Revelstoke Nordic Ski Club) Lucas Sadesky (Sovereign Lake Nordic Club) Lys Milne (Larch Hills Nordic Ski Society) Maggie Beckner (Larch Hills Nordic Ski Society) Marlie Molinaro (Whistler Nordic Ski Club) Nelson Luxmoore (Revelstoke Nordic Ski Club) Rachel Bates (Larch Hills Nordic Ski Society) Sophia Van Varseveld (Larch Hills Nordic Ski Society) Stephen Lamon (Strathcona Nordic Ski Club) Sydney Wilson (Kimberley Nordic Ski Club) Torin Andrews (Sovereign Lake Nordic Club) Tristan Lee (Telemark Nordic Club) Trond May (Larch Hills Nordic Ski Society) Zoe Hallman (Bulkley Valley Cross Country Ski Club)

2017 - 18 YEAR END REPORT



CROSS COUNTRY BC COACHING DEVELOPMENT PROGRAM

The Year at a Glance 2017-2018 Coaching Certification Statistics

NCCP Introduction to Community Coaching Workshops

	Date	Location	Learning Facilitator		# of Participants	Male	Female
1	Sept 29-30	Vanderhoof	Wendy Fiala		7	4	3
2	Oct 13-14	Revelstoke	Sheila Corbett		8	2	6
3	Oct 13-14	Prince George	Graeme Moore		11	4	7
4	Oct 20-21	100 Mile House	Wendy Fiala		9	3	6
5	Oct 20-21	Smithers	Lisa Perry		12	6	6
6	Oct 21-22	Salmon Arm	Matt Smider		6	3	3
7	Oct 21-22	Vancouver	Ghislain de Laplante		18	11	7
8	Oct 28-29	Penticton	Ann Quarterman		10	1	9
9	Oct 27-28	Whistler	Delores Franz Los		13	3	10
10	Oct 28-29	Sun Peaks	Donna Flatman		4	2	2
11	Nov 3-4	Golden	Darren Tamelin		10	5	5
12	Nov 3-4	Smithers	Lisa Perry		7	2	5
13	Nov 3-4	Kelowna	Ann Quarterman		13	5	8
14	Nov 3-4	Sunshine Coast	Delores Franz Los		5	3	2
15	Nov 4-5	Rossland	Clark Weber		10	3	7
16	Nov 11-12	Terrace	Travis Carter		4	1	3
17	Nov 17-18	Quesnel	Tony Fioala		9	3	6
18	Nov 17-18	Courtenay	Ghislain de Laplante		6	1	5
19	Dec-01	Kimberley	Clark Weber		10	1	9
20	Dec-09	Fernie	Clark Weber		6	2	4
21	Dec-15	Dawson Creek	Cory Williamson		9	2	7
22	Jan-March 2018	Online Module Pilot			4	2	2
				TOTALS:	191	69	122
		2012-2013	2013-2014	2014-2015	2015-2016	2016-2017	2017-2018
Total	Workshops	23	23	26	17	24	21

	2012-2013	2013-2014	2014-2015	2015-2016	2016-2017	2017-2018
Total Workshops	23	23	26	17	24	21
Total Participants	232	211	222	150	209	191

The Year at a Glance 2017-2018 Coaching Certification Statistics (con't.)

NCCP Community Coaching Workshops

	Date	Location	Learning Facilitator		# of Participants	Male	Female
1	March 31-April 2	Kaslo	Clark Weber		3	2	1
2	Nov 17-19	Whistler	Morna Fraser		12	3	9
3	Nov 24-26	Sun Peaks	Dana Manhard		4	1	3
4	Nov 24-26	Penticton	Nicole Gazley		10	0	10
5	Nov 24-26	Rossland	Ann Quarterman		13	7	6
6	Nov 24-26	Revelstoke	Clark Weber		7	3	4
7	Nov 24-26	Smithers	Lisa Perry		8	5	3
8	Dec 1-3	Kelowna	Nicole Gazley		10	6	4
9	Dec 2-3	Kimberley	Clark Weber		18	7	11
10	Dec 8-10	Sunshine Coast	Tony Chin		7	4	3
11	Dec 8-10	Invermere	Darren Tamelin		7	2	5
12	Dec 8-10	Vanderhoof	Travis Carter		8	5	3
13	Dec 15-17	Courtenay	Tim McGrady		14	3	11
14	Dec 15-17	Prince George	Alex Douglas		11	4	7
15	Dec 15-17	Dawson Creek	Cory Williamson		9	2	7
16	Dec 27-29	Terrace	Travis Carter		5	3	2
17	Jan 12-14	100 Mile House	Delores Franz Los		5	4	1
18	Jan 12-14	Quesnel	Wendy Fiala		8	3	5
				TOTALS:	159	64	95

	2012-2013	2013-2014	2014-2015	2015-2016	2016-2017	2017-2018
Total Workshops	18	17	18	14	15	18
Total Participants	162	131	143	105	125	159

NCCP Community Coaching -AWAD Module

	2012-2013	2013-2014	2014-2015	2015-2016	2016-2017	2017-2018
Total Workshops		1	2	2	2	0
Total Participants		6	5	7	4	0

The Year at a Glance 2017 - 2018

Coaching Certification Statistics (con't.)

NCCP Competition Coaching Introduction - Learning to Train - Dryland

	Date	Location	Learning Facilitator		# of Participants	Male	Female
1	May 12-14	Prince George	Andrea Stapff		6	4	2
2	Oct 13-15	Vancouver	Maria Lundgren		9	4	5
3	Oct 20-22	Rossland	Andrea Stapff		5	2	3
4	Oct 27-29	Kelowna	Sheila Corbett		8	4	4
5	Oct 27-29	Salmon Arm	Paul Shipley		11	6	5
6	Nov 3-5	100 Mile House	Paul Shipley		6	3	3
7	Nov 24-26	Kimberley	Doris Hausleitner		5	4	1
				TOTALS:	50	27	23
Year		2012-2013	2013-2014	2014-2015	2015-2016	2016-2017	2017-2018
otal	Workshops	5	7	5	4	6	7
Гotal	Participants	50	45	10	31	35	50

The Year at a Glance 2017 - 2018

Coaching Certification Statistics (con't.)

NCCP Competition Coaching Introduction - Learning to Train - On-Snow

	Date	Location	Learning Facilitator		# of Participants	Male	Female
1	Nov 17-19	Vancouver	Andrea Stapff		14	8	6
2	Nov 17-19	Vernon	Brian May		12	7	5
3	Dec 1-3	Revelstoke	Paul Shipley		3	1	2
4	Dec 2-3	Rossland	Doris Hausleitner		6	3	3
5	Jan 12-14	Burns Lake	Morna Fraser		8	7	1
				TOTALS:	43	26	17
		2012-2013	2013-2014	2014-2015	2015-2016	2016-2017	2017-2018
Total	Workshops	5	6	3	6	4	5
Total	Participants	26	43	33	42	24	43

NCCP Competition Coaching Introduction - L2TDryland -AWAD Module

	2012-2013	2013-2014	2014-2015	2015-2016	2016-2017	2017-2018
Total Workshops		1	0	0	1	0
Total Participants		1	0	0	1	0

The Year at a Glance 2017 - 2018 Coaching Certification Statistics (con't.)

NCCP Competition Coaching Introduction Advanced - Training to Train - Dryland

1	Date April 7-9	<i>Location</i> Whistler	<i>Learning Facilitator</i> Maria Lundgren		# of Participants	<i>Male</i> 10	Female 2
				TOTALS:	12	10	2
		2012-2013	2013-2014	2014-2015	2015-2016	2016-2017	2017-2018
Total	Workshops	3	3	1	1	1	1
Total	Participants	19	18	10	9	15	12

NCCP Competition Coaching Introduction Advanced - Training to Train - On-Snow

1	<i>Date</i> November 24-26	<i>Location</i> Whistler	<i>Learning Facilitator</i> Maria Lundgren		# of Participants 9	Male 8	Female 1
				TOTALS:	9	8	1
		2012-2013	2013-2014	2014-2015	2015-2016	2016-2017	2017-2018
Total	Workshops	2	1	2	1	1	1
Total	Participants	15	10	17	9	10	9

The Year at a Glance 2017 - 2018 Coaching Certification Statistics (con't.)

Special Clinics and Seminars

	Date	Location	Workshop	LF's	# of Participants	Male	Female
1	April 27-30	Kamloops	HP Seminar		43	28	15
2	September 14-17	Whistler	L2C (Dryland)	Chris Manhard	5	3	2
2	Nov 17-29	Vernon	Ski Prep Workshop	Graham McLean	13	11	2
				TOTALS:	61	42	19
		2012-2013	2013-2014	2014-2015	2015-2016	2016-2017	2017-2018
Total	Workshops	1	2	1	1	4	3
Total	Participants	12	20	11	13	31	61

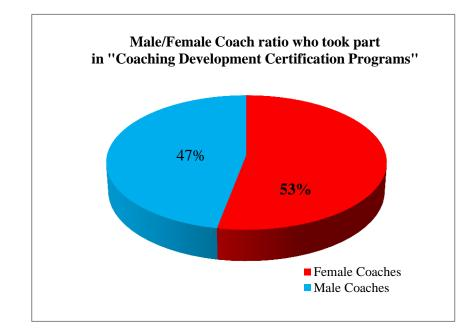
NCCP Learning Facilitator Clinics

	2012-2013	2013-2014	2014-2015	2015-2016	2016-2017	2017-2018
Total Clinics	1	1	1	1	3	0
Total Participants	6	10	6	4	18	0

Other: Out of Province NCCP training for BC Coaches

	2012-2013	2013-2014	2014-2015	2015-2016	2016-2017	2017-2018
Total Workshops	0	3	1	3	2	0
Total Participants	0	16	3	18	5	0

The Year at a Glance 2017-2018



A total of 463 BC coaches participated in National Coaching Certification Program (NCCP) workshops

The Year at a Glance 2017 - 2018 Provincial & Regional Camp Program (including Provincial Coaching Experience - PCE assignments)

Date	Camps	Location	Coac	hes
May 5-7	Teck Regional Spring Camp	Strathcona, BC	Andrea Stapff	Jessica Heyes
	Coast Region - Island		Gavin MacPhail	Martin Hartig
			David Li	Brad Fraser
			Andrea Hay	Sarah Henckel
			David Pinel	Nick Holyome
May 18-22	CCBC May Snow Camp	Whistler, BC	Chris Manhard	Graham Maclean
			Adam Elliot	Jake Weaver
			Maria Lundgren	Jessica Heyes - PN
			Graeme Moore (HPCE)	Geoff Recknell (PCE)
lune 1-4	BCTS Summer Camp	Whistler, BC	Andrea Stapff	Matt Smider
			Chris Manhard	Maria Lundgren
			Brian May	Dudley Coulter
			Ross McKinnon (PCE)	Lauren Heckley (PCE)
			Wendy Fiala (PCE)	Chris Halldorson (PCE)
luly 3-10	Haig Glacier Camp #1	Canmore, AB	Chris Manhard	Graham Maclean
			Jake Weaver	
luly 25-Aug 1	Haig Glacier Camp #2	Canmore, AB	Adam Elliot	
			Paul Shipley (PCE)	Frank Ackermann (PCE)
luly 26-Aug 14	Sweden Camp	Sweden	Chris Manhard	Maria Lundgren
Aug 27-Sept 2	CVTC Summer Camp	Whistler, BC	Chris Manhard	Maria Lundgren
			Graham Maclean	Jeff Williams (PCE)
Aug 31-Sept 3	BCTS Fall Camp	100 Mile House, BC	Andrea Stapff	Matt Smider
			Brian May	Duncan Moore (PCE)
			Ross McKinnon (PCE)	Cory Williamson (PCE)
			Lauren Heckley (PCE)	Rich McCleary (PCE)
Sept 15-17	Teck Regional Fall Camp	Revelstoke, BC	Matt Smider	Bruce Granstrom
	Okanagan Region		Neil Munroe	Robyn Thomas
			Deepa Filatow	Rory Luxmoore
			Rich McCleary	Kendra von Bremen
			Marty Steinruck	Duncan Moore
			Paul Hardy	Paul Shipley
			Jeff Orchard	Michele Wolfe
			Megan Brooke	Anita Grover
			Kyle Hawes	Erin Smith

Sept 15-17	Teck Regional Fall Camp	Whistler, BC	Jake Weaver	Graham Maclean
	Coast Region		Maria Lundgren	David Morris
			Andrea Hay	Alexa McClaren
			Jeneen Sutherland	David Hay
			Heidi Wilson	David Helliwell
			Megan Sheffer	David Li
			Peter O'Shea	Morna Fraser
			Ragan Ross	Heather Campbell
			Greg Goodwin	Mandy Kellner
			David Lumb	
Sept 20-24	BCTS/BCDS Fall Dryland Camp	Revelstoke, BC	Chris Manhard	Adam Elliot
			Matt Smider	Andrea Stapff (HPCE)
			Suzy Beckner (PCE)	Bruce Granstrom (PCE)
Sept 29-Oct 1	Teck Regional Fall Dryland Camp	Courtenay, BC	Andrea Stapff	Brad Fraser
	Coast Region - Island		David Morris	Gavin MacPhail
			Jim Bratrud	Nick Holyome
			David Pinel	David Li
			Martin Hartig	
Sept 29-Oct 1	Teck Regional Dryland Camp	Kimberley, BC	Graham Maclean	Frank Ackermann
	Kootenay Region		Fred Bushell	Dave Wood
			Thom Tarte	Tim Wintoniw
			Joe Buchar	Nicole Perrin
			Clark Weber	Dan Clarke
			Ben Taylor-Gregg	
Sept 29-Oct 1	Teck Regional Fall Dryland Camp	Prince George, BC	Chris Manhard	Graeme Moore
	Northern Region		Cory Williamson	Chris Paulson
			Suzanne Williamson	Bobby Kreitz
			Bhavish Parshotam	Umesh Parshotam
			Trevor McConkey	Trevor Joyce
			Matt Neuman	Belinda Hanlon
			Cynthia Andal	Ali Cadell
Oct 13-15	Teck Regional Dryland Camp	Kelowna, BC	Adam Elliot	Ross McKinnon
	Okanagan Region		Paul Shipley	Deepa Filatow
			Valentina Miller	Paul Hardy
			Deren Sentesy	Kyle Hawes
			Brent Hobbs	Alison Campbell-Urness
Nov 8-13	CCBC Fall Snow Camp	Whistler, BC	Chris Manhard	Maria Lundgren
			Jessica Heyes	Andrea Stapff (HPCE)
			Sarah Henckel (PCE)	Jessica Heyes
Nov 9-13	BCTS Snow Camp	Vernon, BC	Matt Smider	Graham Maclean
			Adam Elliot	Abbi May
			Ross McKinnon (PCE)	Tony Fiala (PCE)
			Rory Luxmoore (PCE)	Rich McCleary (PCE)

Nov 17-19	Teck Regional Snow Camp	Whistler, BC	Maria Lundgren	Chris Manhard
	Coast Region		Martin Schrama	Andrew Stager
			David Li	Justin May
			David Helliwell	Courtney Crowell
			Greg Goodwin	Heidi Horlacher
			Lucie Kaucky	
Nov 17-19	Teck Regional Snow Camp #1	Vernon, BC	Adam Elliot	Matt Smider
	Okanagan Region		Kyle Hawes	Valentina Miller
			Paul Shipley	Robyn Thomas
			Kip Drobish	Bruce Granstrom
Nov 24-26	Teck Regional Snow Camp #2	Vernon, BC	Chris Manhard	Matt Smider
	Okanagan Region		Paul Shipley	Angus Woodman
			Tom Wallace	Anise Barton
			Rob Kitamura	Rich McCleary
			John Grover	Scott Kipkie
			Ann-Marie Gill	Matthias Shipley
			Max Hansen	Tim Mayer
			Lynda Ritchie	
Nov 24-26	Teck Regional Snow Camp	Invermere, BC	Graham Maclean	Darren Tamelin
	Kootenay Region		Ted Bigelow	Cam Gillies
			Jeff Williams	
Dec 6-10	CCC National PN Dev Camp	Canmore, AB	Jessica Heyes	
Dec 16-17	Teck Regional Snow Camp	Smithers, BC	Graeme Moore	Lisa Perry
	Northern Region		Geoff Recknell	Travis Carter
			Irene Ronalds	Sandra Nash
			Adrian de Groot	Alan Baxter
			Patrick Williston	Andrea Dunbar
			Helene Fleury	Stephen Wickham
			Christian Gagnon	Josh Wimbush
			Julianne Trelenberg	Sean Seabourne
			Cody Askew	
Dec 27-30	Teck Regional Snow Camp	Courtenay, BC	Andrea Stapff	Brad Fraser
	Coast Region - Island		Marika Galik	Nick Holyome
			Jim Bratrud	Sarah Henckel
			Gavin MacPhail	Martin Hartig
			David Pinel	David Li
Jan 3-10, 2018	World Jr/U23 Championship Trials	Mt. St. Anne, QC	Chris Manhard	Matt Smider
			Adam Elliot	Jake Weaver
			Brent Murdoch	Bruce Granstrom
			Penny Page-Britton	
Mar 10-17, 2018	National Championships	Thunder Bay, ON	Chris Manhard	Graham Maclean

Total Coaches for 2017-2018 Provincial & Regional Camps

2017 - 18 YEAR END REPORT



CROSS COUNTRY BC OFFICIALS DEVELOPMENT PROGRAM

The Year at a Glance 2017-2018

Officials Technical Delegates / Advisors Statistics

2017-2018

Technical Delegates/Advisors for Sanctioned Events in BC

EVENT	DATE	LOCATION	<u>TD/TA</u>
Teck BC Cup #1	January 6-7	Callaghan Valley	Jeannie MacDonald
Reino Keski-Salmi Loppet	January 20	Salmon Arm	Nancy Flood
Teck BC Cup #2	February 3-4	Prince George	Mark Blayney
Teck BC Championship	February 16-18	Kelowna	Dirk Rohde
BC Winter Games	February 23-25	Kamloops	Sharon Clarke
Sigge's Payakentsut	February 24	Callaghan Valley	Sam Robbins
Teck BC Midget Championship	March 3-4	Revelstoke	Jill Stamp
Sovereign Lake Loppet	March 11	Vernon	Mark Duperreault

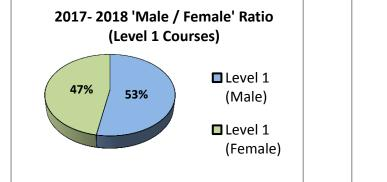
The Year at a Glance 2017-2018 Officials Courses Details

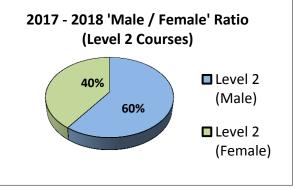
2017-2018

Officials Courses

<u>LEVEL</u>	DATE	LOCATION	<u>CONDUCTOR</u>	<u>M / F</u>	<u>TOT</u> <u>AL</u>
Officials Level 1	May-27	Vancouver	Dirk Rohde	2/4	6
Officials Level 1	Sep-30	Williams Lake	Sam Robbins	3/6	9
Officials Level 1	Oct-15	Kimberley	Jacqui Richards	5/4	9
Officials Level 1	Oct-28	Revelstoke	Sharon Clarke	4/3	7
Officials Level 1	Oct-28	Fort St. John	Dirk Rohde	4/3	7
Officials Level 1	Nov-18	Vancouver	Jacqui Richards	5/2	7
Online OL1				4/2	6
Officials Level 2	Jan 13-14	Vernon	Sharon Clarke	3/2	5
Officials Level 3	Jan 31-Feb 4	Easterns		1/0	1
			TOTAL	31/26	57

2017 - 2018 Officials Courses 'Male / Female' Ratio





Officials Certification Statistics

(with six year comparison)

Officials Level 1 Courses

	2012-2013	2013-2014	2014-2015	2015-2016	2016-2017	2017-2018
Total Courses	4	6	11	3	3	6
Total Participants	46	48	91	21	19	51

Officials Level 2 Courses

	2012-13	2013-14	2014-15	2015-16	2016-17	2017-18
Total Courses	0	3	1	1	2	1
Total Participants	0	26	9	7	11	5

Officials Level 3 Courses

	2012-13	2013-14	2014-15	2015-16	2016-17	2017-18
Total Courses	0	1	0	0	1	1
Total Participants	0	3	0	0	3	1

Officials TD Course and Special Seminars

	2012-2013	2013-2014	2014-2015	2015-2016	2016-2017	2017-2018
Total Courses	0	1	0	0	0	1
Total Participants	0	5	0	0	0	21

CCC Officials Certification Program

This program consists of five steps from entry level through to international level. It includes technical delegate, event management and course conductor training as well as standard training for officials.

Level 1

An eight hour course that provides an overview of what a cross country ski competition is all about. The focus is on the duties of minor officials for both 'Olympic' style (interval start, mass start, pursuit start, individual sprint, team sprint and relay) and 'Loppet' style (mass participation) competitions.

Course fee for CCBC members: \$85.00 Course fee for non-members: \$160.00

Level 2

A 16 hour course that prepares officials for leadership roles on a competition committee at club, provincial and most national level races, including the BC Cup Series, BC Winter Games and loppets. The course covers all official race formats, rules and regulations, rule interpretation, electronic timing, all aspects of the results system and volunteer management.

Course fee for CCBC members: \$100.00 Course fee for non-members: \$200.00

Level 3

This is a 3.5 day course. It is designed to prepare an official to (1) effectively structure, staff and manage a competition committee at provincial through national level competitions, (2) perform any 'major' official role at the National Championship level, (3) perform the role of a provincial Technical Delegate at a provincial and national level races and (4) have a good understanding of CCC/FIS rules.

Please note the requirements for participation in Officials Certification Courses - levels 1 & 2. Course prerequisites will be strictly enforced. For more information about course pre-requisites visit the CCBC website at: <u>http://www.crosscountrybc.ca/officials-development</u>

ZONE4 CLINICS

ZONE4 is Cross Country BC's official race management software. All nationally and provincially sanctioned competitions held in BC - BC Cup Series, BC Sprint Championships, Nor Ams / Continental Cups and National Championships - produce standardized results through the use of this program.



TECK BC Cup Series Aggregate Awards (2017/18)

PARA-NORDIC SI	ſMEN	
1st Place	Ethan Hess	Nordic Racers
PEE WEE GIRLS	2009	
1st Place	Sapphira Bucher	Larch Hills NS
2nd Place	Ayla Musselman	Telemark Nordic SC
3rd Place	Katy Calkins	Larch Hills NS
PEE WEE GIRLS	2008	
1st Place	Gillian Galik	Strathcona NSC
2nd Place	Fiona Woodman	Revelstoke NSC
3rd Place	n/a	
PEE WEE BOYS	2009	Talaasada Na di CO
1st Place	Kai Redman	Telemark Nordic SC
2nd Place	Eric Urness	Telemark Nordic SC
3rd Place	Gideon Breugem	Larch Hills NS
PEE WEE BOYS	2008	
1st Place	Andreas Inkster	Hollyburn CCSC
2nd Place	West Pollock	Hollyburn CCSC
3rd Place	Mark Shapovalov	Hollyburn CCSC
BANTAM GIRLS	2007	
1st Place	Isobel Wilson	Revelstoke NSC
2nd Place	Jeremia Buchar	Larch Hills NS
3rd Place	Madeleine Wilkie	Larch Hills NS
BANTAM GIRLS	2006	
1st Place	Ruby Serrouya	Revelstoke NSC
2nd Place	Anika Walin	Williams Lake CCSC
3rd Place	Jasmine Filatow	Telemark Nordic SC
BANTAM BOYS	2007	
1st Place	Lucas Gitt	Hollyburn CCSC
2nd Place	Dawson Bond	
3rd Place	Gavin Chatterton	Strathcona NSC
BANTAM BOYS	2006	
1st Place	Finn Redman	Telemark Nordic SC
2nd Place	Jonathan Breugem	Larch Hills NS
3rd Place	Rowan Musselman	Telemark Nordic SC

MIDGET GIRLS	2005	
1st Place	Hilary Vukadinovic	Larch Hills NS
2nd Place	Nyssa Thomas	Revelstoke NSC
3rd Place	Sofie Steinruck	Telemark Nordic SC
MIDGET GIRLS	2004	
1st Place	Samantha Vukadinovic	Larch Hills NS
2nd Place	Julianne Moore	Larch Hills NS
3rd Place	Zara Bucher	Larch Hills NS
MIDGET BOYS	2005	
1st Place	Ryan Goodwin	Hollyburn CCSC
2nd Place	Mitchell Bond	Larch Hills NS
3rd Place	Dustin Hay	Hollyburn CCSC
	,	, í
MIDGETS BOYS	2004	
1st Place	Garrett Siever	Telemark Nordic SC
2nd Place	Joshua Fiala	Caledonia NSC
3rd Place	Elliot Wilson	Revelstoke NSC
JUVENILE GIRLS	2003	
1st Place	Jaclyn Elliot	Revelstoke NSC
1st Place	Marlie Molinaro	Whistler NSC
3rd Place	Sophia van Varseveld	Larch Hills NS
JUVENILE GIRLS	2002	
1st Place	Jasmine Drolet	Black Jack CCSC
2nd Place	Maggie Rodwell	Larch Hills NS
3rd Place	Mia Recknell	Bulkley Valley CCSC
JUVENILE BOYS	2003	
1st Place	Lucas Sadesky	Sovereign Lake NC
2nd Place	Gregor Graham	Telemark Nordic SC
3rd Place	Torin Andrews	Sovereign Lake NC
JUVENILE BOYS	2002	
1st Place	Calvin Hepburn	Larch Hills NS
2nd Place	Gabe Gledhill	Strathcona NSC
3rd Place	Fred Albrechtson	Nickel Plate
	2001	
1st Place	Natalie Wilkie	Larch Hills NS
2nd Place	Mila Wittenberg	Whistler NSC
3rd Place	Clara Hardy	Sovereign Lake NC

JUNIOR GIRLS	2000	
1st Place	Paige latta	Sovereign Lake NC
2nd Place	Mackenzie Mclean	Kimberley NSC
3rd Place	Annah Bucher	Larch Hills NS
JUNIOR BOYS	2001	
1st Place	lan Oliphant	Sovereign Lake NC
2nd Place	Sean Richardson	Hollyburn CCSC
3rd Place	Erik Brosch	Revelstoke NSC
JUNIOR BOYS	2000	
1st Place	Konrad van Verseveld	Larch Hills NS
2nd Place	Aidan Hepburn	Larch Hills NS
3rd Place	Benjamin Shipley	Telemark Nordic SC
JUNIOR WOMEN	1998-99	
1st Place	Cedella Roman	Hollyburn CCSC
2nd Place	n/a	
3rd Place	n/a	
JUNIOR MEN	1998-99	
1st Place	Philip Maynard Davies	Telemark Nordic SC
1st Place	n/a	
3rd Place	n/a	
OPEN WOMEN	23-29 yrs.	
1st Place	n/a	
2nd Place	n/a	
3rd Place	n/a	
OPEN MEN	23-29 yrs.	
1st Place	Ryan Olson	Nordic Racers
2nd Place	Ross McKinnon	Telemark Nordic SC
3rd Place	n/a	
	11/4	
MASTER WOMEN	30-39 yrs.	
1st Place	n/a	
2nd Place	n/a	
3rd Place	n/a	
MASTER WOMEN	40-49 yrs.	
1st Place	Sheila Corbett	Larch Hills NS
2nd Place	Mandy Keller	Revelstoke NSC
3rd Place	n/a	

MASTER WOMEN	50-59 yrs.	
1st Place	Debbie Phillips	Larch Hills NS
2nd Place	n/a	
3rd Place	n/a	
MASTER MEN	30-39 yrs.	
1st Place	n/a	
2nd Place	n/a	
3rd Place	n/a	
MASTER MEN	40-49 yrs.	
1st Place	Brian May	Larch Hills NS
2nd Place	Simon Pulfrey	Hollyburn CCSC
3rd Place	Harry van oort	Revelstoke NSC
MASTER MEN	50-59 yrs.	
1st Place	John Hagen	Caledonia NSC
2nd Place	Paul Hardy	Sovereign Lake NC
3rd Place	Rory Luxmorre	Revelstoke NSC
COLLEGE/UNIVERS		
1st Place	Freya Orban	Hollyburn CCSC
2nd Place	n/a	
3rd Place	n/a	
COLLEGE/UNIVERS		
1st Place	n/a	
2nd Place	n/a	
3rd Place	n/a	

TECK BC Championships Club Trophy (2017/18)

The BC Championship Club Trophy recognizes the achievements of club teams at the BC Championships. Point totals for 2017-18 are as follows:

Club	Points	Rank
Larch Hills Nordic Society	114	1
Sovereign Lake Nordic Club	63	2
Telemark Nordic Club	55	3
Revelstoke Nordic Ski Club	45	4
Hollyburn Cross Country Ski Club	42	5
Strathcona Nordic Ski Club	22	6
Black Jack Cross Country Ski Club	23	7
Nordic Racers	19	8
Whistler Nordic Ski Club	13	9
Kimberley Nordic Ski Club	11	10
Overlander Ski Club	10	11
Caledonia Nordic Ski Club	7	12
Valhalla Hills Nordic Ski Club	6	13
Williams Lake Cross Country Ski Club	4	14
Bulkley Valley Cross Country Ski Club	4	15
Nickel Plate Cross Country Ski Club	3	16

Number of clubs that accumulated points at the BC Championships:

2017-18	16
2016-17	15
2015-16	18
2014-15	15
2013-11	14

TECK BC Midget Championships (2017/18)

The Teck BC Midget Championships Club Trophy recognizes the achievements of club teams at the Teck BC Midget Championships. Point totals for 2017-18 are as follows:

Team	Total Points	Rank
Larch Hills Nordic Society	182	1
Revelstoke Nordic Ski Club	115	2
Hollyburn Cross Country Ski Club	103	3
Telemark Nordic Ski Club	73	4
Methow Valley, USA	64	5
Strathcona Nordic Ski Club	55	6
Overlander Ski Club	55	7
Sovereign Lake Nordic Club	51	8
Toby Creek Nordic Ski Club	46	9
Caledonia Nordic Ski Club	37	10
Black Jack Cross Country Ski Club	29	11
Kimberley Nordic Ski Club	26	12
Nelson Nordic Ski	19	13
Valhalla Hills Nordic Ski Club	19	14
100 Mile Nordics	15	15
Fernie Nordic Ski Club	6	16
Nickel Plate CC Ski Club	3	17
Williams Lake Nordic Ski Club	3	18
Sea to Sky Nordic Ski Club	2	19

Best Technique Awards

Skate	Classic
Brynn Smith - Larch Hills Nordic	Axel Hanson - Overlander Ski Club
Eamon Wilson – Hollyburn Cross Country	Gavin Chatterton – Strathcona Nordic
Kaelum Smith - Nelson Nordic	Isabella Pighin - Sovereign Lake Nordic
Lucas Grieve - Toby Creek Nordic	Jacob Miller – Telemark Nordic
Leki Albrecht - Methow Valley Nordic, USA	Maeve McLeod - Revelstoke Nordic

RACING ROCKS!

BC Club Participation in Racing Rocks!			
Bulkley Valley Cross Country Ski Club	108		
Sovereign Lake Nordic Club	79		
Cariboo Ski Touring Club	42		
Kimberley Nordic Ski Club	28		
Nechako Nordics	21		
Nelson Nordic Ski Club	18		
TOTAL	296		

CCC Licenses

CCC License Holders by Club									
Club	09-10	10-11	11-12	12-13	13-14	14-15	15-16	16-17	17-18
Arrow Lakes CC Ski Club	1	0	0	0	0	0	0	0	0
Black Jack CC Ski Club	10	13	13	12	10	10	12	23	29
Bulkley Valley CC Ski Club	7	12	6	7	6	8	14	10	15
Caledonia Nordic Ski Club	6	7	10	9	11	7	14	12	15
Golden Nordic Ski Club	3	3	1	0	0	0	3	6	0
Hills Nordic Ski Club	0	0	1	0	0	0	0	0	0
Hollyburn CC Ski Club	12	15	17	27	27	30	21	22	24
Kimberley Nordic Ski Club	7	6	5	6	4	5	6	6	7
Larch Hill Nordic Society	11	16	17	21	18	16	36	44	40
Nechako Nordics Ski Club	0	1	1	2	2	2	0	0	0
Nelson Nordic Ski Club	5	2	2	1	0	0	0	7	7
Nickel Plate CC Ski Club	1	0	0	1	0	0	3	4	1
Nordic Racers Ski Club	12	7	1	9	6	5	3	3	3
Omineca Ski Club	7	5	0	0	0	0	1	0	0
100 Mile Nordic Ski Society	1	2	2	3	1	1	1	0	0
Overlander Ski Club	3	7	5	8	9	9	5	3	7
Revelstoke Nordic Ski Club	2	5	11	7	5	9	16	20	23
Sea to Sky Nordic Ski Club	0	0	0	0	0	0	1	0	1
Snow Valley Nordic Ski Club	0	0	0	0	0	0	0	0	0
Sovereign Lake Nordic Club	19	14	8	11	10	17	20	18	17
Spud Valley Nordic Ass'n	0	0	0	0	2	3	1	2	1
Strathcona Nordic Ski Club	14	16	12	20	9	11	21	20	20
Sun Peaks Nordic Club	0	0	0	0	0	0	1	0	0
Telemark Nordic Club	7	11	10	13	8	12	23	21	35
UBC Nordic Ski Club	6	8	7	6	0	6	0	1	1
Whistler Nordic Ski Club	2	5	8	11	10	7	4	6	6
Williams Lake Nordic Ski Club	0	0	0	0	0	0	1	1	1
Total	136	155	137	174	138	158	207	229	253

	CCC License Holders by Province											
Division	06-07	07-08	08-09	09-10	10-11	11-12	12-13	13-14	14-15	15-16	16-17	17-18
AB	137	144	150	140	184	172	190	189	171	251	278	268
BC	122	146	142	136	155	137	174	141	158	207	229	252
MB	16	19	16	22	22	20	23	25	31	23	22	22
NB	11	6	6	11	14	13	6	12	18	26	28	30
NL	13	18	15	24	19	16	18	29	21	21	22	14
NS	10	4	1	8	14	10	10	10	11	6	8	9
NT	21	12	11	18	12	10	10	16	16	22	20	18
ON	249	245	285	260	298	299	312	287	285	316	351	402
PE	2	1	0	0	0	0	0	0	0	0	0	0
QC	184	206	210	194	189	224	207	206	237	276	283	306
SK	30	17	13	13	21	20	22	25	23	24	28	26
YT	19	18	20	36	23	22	23	21	23	45	23	24
Total	814	836	869	862	951	943	995	961	994	1217	1292	1371

Participants in Competitions

DATE	EVENT	8 COMPETIT	DAY #	Olympic Style	Loppet Style
Dec 2	Nickel Plate Season Opener	Penticton		80	
Dec 3	Teck Coast Cup #1	Callaghan Valley		127	
Dec 9	Haywood NorAm	Vernon	Day One	402	
Dec 10		Vernon	Day Two	428	
Dec 15	Haywood NorAm Mini-Tour	Rossland	Day One	216	
Dec 16		Rossland	Day Two	216	
Dec 17		Rossland	Day Three	192	
Dec 16	Whiskey Jack EggNog Open	Fort St. John		na	
Dec 30	Teck Northern Cup #1	Prince George		Cancelled	
Dec 30	BC Winter Games Trials (Zone 8)	Prince George		Cancelled	
Dec 30	Teck Kootenay Cup #1	Fernie		61	
Dec 30	BC Winter Games Trials (Zone 1)	Fernie		15	
Dec 30	Teck Okanagan Cup #1	Salmon Arm		260	
Dec 30	BC Winter Games Trials (Zone 2)	Salmon Arm		36	
Dec 30	BC Winter Games Trials (Zone 6)	Mt. Washington		6	
Dec 31	TecK Kootenay Cup #2	Fernie		52	
Dec 31	Teck Northern cup #2	Smithers	rescheduled	to Feb. 11, 2018	
Dec 31	BC Winter Games Trials (Zone 7)	Smithers		4	
Jan 6	BC Winter Games Trials (Zones 3, 4, 5)	Callaghan Valley		43	
Jan 6	Teck BC Cup #1 and Coast Cup #2	Callaghan Valley	Day One	326	
Jan 7	Teck BC Cup #1 and Coast Cup #3	Callaghan Valley	Day Two	340	
Jan 13	Teck Kootenay Cup #3	Kimberley		202	
Jan 14	Teck Kootenay Cup #4	Kimberley		230	
Jan 13	Sun Peaks Nordic Festival	Sun Peaks	Day One	22	
Jan 14		Sun Peaks	Day Two		72
Jan 14	Kelowna Apple Loppet	Kelowna			186
Jan 14	Blackwall Bash	Manning Park		22	
Jan 20	Teck Northern Cup #3	Vanderhoof		82	
Jan 20	Reino Keski-Salmi Loppet	Salmon Arm			424
Jan 27	Hallis Lake Loppet	Quesnel			31
Jan 27	Snow Valley Open	Kitimat		58	
Jan 27	Nipika/Toby Creek Loppet	Invermere	Day One		210
Jan 28		Invermere	Day Two		141
Jan 28	Teck Northern Cup #4	Burns Lake		98	
Jan 28	Teck Okanagan Cup #2	Kamloops		139	
Jan 28	Teck Coast Cup #4	Callaghan Valley		184	
Jan 28	Teck Kootenay Cup #5	Invermere		159	
Feb 3	Teck BC Cup #2	Prince George	Day One	123	
Feb 4		Prince George	Day Two	127	

	2017-20	018 COMPETITIC	DNS		
Feb 3	Huckleberry Loppet	Golden	Day One		146
Feb 4	Huckleberry Loppet		Day Two		92
Feb 3	Sunshine Coast Loppet	Gibsons			58
Feb 3	Cascade Cup Loppet	Manning Park			36
Feb 4	Spud Valley Loppet	Pemberton			cancelled
Feb 10	Teck Coast Cup #5	Mt. Washington		116	
Feb 10	Jess4Kids tips Up cup	Vernon		122	
Feb 11	Teck Northern Cup #2	Smithers		68	
Feb 11	Teck Coast Cup #6	Mt. Washington		74	
Feb 11	Teck Kootenay Cup #6	Nelson		128	
Feb 11	Vancouver Island Loppet	Mt. Washington			85
Feb 11	Chris Dahlie Race	Smithers		68	
Feb 16	Teck BC Champs	Kelowna	Day One	462	
Feb 17		Kelowna	Day Two	472	
Feb 18		Kelowna	Day Three	519	
Feb 23	BC Winter Games	Kamloops	Day One	57	
Feb 24		Kamloops	Day Two	57	
Feb 25		Kamloops	Day Three	56	
Feb 24	Sigge's P'ayak	Callaghan Valley			521
Feb 24	Moose Marathon	Kitimat			72
Feb 24	Spirit of the Rivers Loppet	Prince George			214
Feb 24	Black Jack Loppet	Rossland			112
Mar 3	Wetzin'kwa Marathon	Smithers			141
Mar 3	Teck Midget Championships	Revelstoke	Day One	220	
Mar 4		Revelstoke	Day Two	220	
Mar 4	The Lakes Loppet	Burns Lake			na
Mar 11	Sovereing Lake Loppet	Vernon			221
			TOTALS:	6889	2762

Previous Years Statistics		
2016/17	6586	2695
2015/16	6532	2633
2014/15	6144	2027
2013/14	6031	3050
2012/13	6196	2109
2011/12	5895	2706
2010/11	5382	2081
2009/10	4566	2595
2008/09	7040	2355
2007/08	5711	2339
2006/07	4593	2074
2005/06	4516	731
2004/05	3758	2805
2003/04	3959	2166
2002/03	4573	3278
2001/02	4077	3115
2000/01	3633	2917
1999/00	4428	2764



CROSS COUNTRY BC FINANCIALS

(Deloitte Audit Report numbered separately)

CROSS COUNTRY BC PROJECTED FINANCIAL STATEMENT 2017-18

Revenues

Grants & Support		
Provincial viaSport Contribution		268,175
Provincial viaSport BCSPP Grant		30,000
Community Gaming		62,000
Other		2,935
Programs		
Athlete Development		223,914
Coaching Development		59,595
Officials Development		5,110
Club Development		0
Competitions		28,576
Fundraising		
Sponsorship and Marketing		100,578
Donations		27,196
Membership Fees		159,020
Miscellaneous		21,565
	Total Revenues	988,665
Expenses	Total Revenues	988,665
Expenses Programs	Total Revenues	988,665
Expenses Programs Athlete Development	Total Revenues	988,665 525,403
Programs	Total Revenues	
Programs Athlete Development	Total Revenues	525,403
Programs Athlete Development Coaching Development	Total Revenues	525,403 55,239
Programs Athlete Development Coaching Development Officials Development	Total Revenues	525,403 55,239 3,790
Programs Athlete Development Coaching Development Officials Development Club Development	Total Revenues	525,403 55,239 3,790 57,364
Programs Athlete Development Coaching Development Officials Development Club Development Competitions	Total Revenues	525,403 55,239 3,790 57,364 38,280
Programs Athlete Development Coaching Development Officials Development Club Development Competitions Sport Promotion	Total Revenues	525,403 55,239 3,790 57,364 38,280
Programs Athlete Development Coaching Development Officials Development Club Development Competitions Sport Promotion Administration	Total Revenues	525,403 55,239 3,790 57,364 38,280 26,482
Programs Athlete Development Coaching Development Officials Development Club Development Competitions Sport Promotion Administration Staff & Contractors	Total Revenues	525,403 55,239 3,790 57,364 38,280 26,482 204,037

CROSS COUNTRY BC BUDGET 2018-19

Revenues

Grants & Support viaSport Contribution viaSport BCSPP Grant Community Gaming Other		288,000 20,000 102,000 2,000
Programs		
Athlete Development		173,000
Coaching Development		53,000
Officials Development		5,000
Club Development Competitions		0 2,000
Competitions		2,000
Fundraising		
Sponsorship and Marketing		95,000
Donations		60,000
Membership Fees		166,500
Miscellaneous		8,500
	Total Revenues	975,000
Expenses		
Programs		
Athlete Development		531,000
Coaching Development		60,000
Officials Development		5,000
Club Development		
		71,000
Competitions		
		71,000
Competitions Sport Promotion		71,000 11,000
Competitions		71,000 11,000
Competitions Sport Promotion Administration		71,000 11,000 23,000
Competitions Sport Promotion Administration Staff & Contractors	Total Expenses	71,000 11,000 23,000 228,500

Financial statements of Cross Country BC

March 31, 2018

Independent Auditor's Report1	-2
Statement of financial position	. 3
Statement of operations	. 4
Statement of changes in net assets	. 5
Statement of cash flows	. 6
Notes to the financial statements7–	10

Deloitte.

Deloitte LLP 2800 – 1055 Dunsmuir Street 4 Bentall Centre PO Box 49279 Vancouver BC V7X 1P4 Canada

Tel: 604 669 4466 Fax: 778 374 0496 www.deloitte.ca

Independent Auditor's Report

To the Directors of Cross Country BC

We have audited the accompanying financial statements of Cross Country BC (the "Association"), which comprise the statement of financial position as at March 31, 2018, the statements of operations, changes in net assets and cash flows for the year then ended, and notes, comprising a summary of significant accounting policies and other explanatory information.

Management's Responsibility for the Financial Statements

Management is responsible for the preparation and fair presentation of these financial statements in accordance with Canadian accounting standards for not-for-profit organizations, and for such internal control as management determines is necessary to enable the preparation of financial statements that are free from material misstatement, whether due to fraud or error.

Auditor's Responsibility

Our responsibility is to express an opinion on these financial statements based on our audit. We conducted our audit in accordance with Canadian generally accepted auditing standards. Those standards require that we comply with ethical requirements and plan and perform the audit to obtain reasonable assurance about whether the financial statements are free from material misstatement.

An audit involves performing procedures to obtain audit evidence about the amounts and disclosures in the financial statements. The procedures selected depend on our judgment, including the assessment of the risks of material misstatement of the financial statements, whether due to fraud or error. In making those risk assessments, we consider internal control relevant to the entity's preparation and fair presentation of the financial statements in order to design audit procedures that are appropriate in the circumstances, but not for the purpose of expressing an opinion on the effectiveness of the entity's internal control. An audit also includes evaluating the appropriateness of accounting policies used and the reasonableness of accounting estimates made by management, as well as evaluating the overall presentation of the financial statements.

We believe that the audit evidence we have obtained in our audit is sufficient and appropriate to provide a basis for our audit opinion.

Opinion

In our opinion, the financial statements present fairly, in all material respects, the financial position of Cross Country BC as at March 31, 2018 and its results of operations, its changes in net assets, and its cash flows for the year then ended in accordance with Canadian accounting standards for not-for-profit organizations.

Report on Other Legal and Regulatory Requirements

As required by the Societies Act (British Columbia), we report that, in our opinion, the accounting principles in Canadian accounting standards for not-for-profit organizations have been applied on a basis consistent with that of the preceding year.

Other Matter

The financial statements of Cross Country BC for the year ended March 31, 2017, were audited by another auditor who expressed an unmodified opinion on those statements on June 22, 2017.

Delotte LLP

Chartered Professional Accountants June 8, 2018 Vancouver, British Columbia

Statement of financial position As at March 31, 2018

	Notes	2018	2017
		\$	\$
Assets			
Current assets			
Cash		64,529	62,683
Restricted cash	3	541	227
Accounts receivable		13,107	13,215
Prepaid expenses and deposits		44,420	74,750
Short-term investments	4	182,845	181,207
		305,442	332,082
Capital assets	5	19,304	5,431
		324,746	337,513
Commitments and contingencies	7		
Liabilities			
Current liabilities			
Accounts payable and accrued liabilities	6	33,735	43,174
Deferred capital funding		15,306	_
· · ·		49,041	43,174
			10,17,1
Net assets			
Unrestricted		256,401	288,908
Invested in capital assets		19,304	5,431
		275,705	294,339
		324,746	337,513
		524,740	337,313

The accompanying notes are an integral part of the financial statements.

Approved on behalf of the Board

_____, Director

_____, Director

Statement of operations Year ended March 31, 2018

	2018	2017
	\$	\$
Revenue		
Programs	307,963	263,383
Grant revenue	268,175	242,389
Memberships	159,020	151,338
Sports development grants	112,935	92,233
BC Gaming Commission	62,000	62,000
Donations	27,196	59,180
Other revenue	21,565	27,449
Marketing and fundraising	14,505	17,505
	973,359	915,477
Expenses		
Athlete development	393,401	325,399
Administration	216,241	216,336
Coaches	171,879	122,232
Coaching development	66,005	62,654
Administration centre	50,661	46,865
Competitions	31,073	10,778
Sport promotion	29,746	23,670
Donations	27,099	33,778
Officials development	3,790	4,027
	989,895	845,739
(Deficiency) excess of revenues over expenses before		
the undernoted	(16,536)	69,738
Amortization of capital assets	(2,098)	(1,811)
(Deficiency) excess of revenues over expenses	(18,634)	67,927

The accompanying notes are an integral part of the financial statements.

Statement of changes in net assets Year ended March 31, 2018

	Invested in			
	Unrestricted capital assets		2018	2017
	\$	\$	\$	\$
Net assets, beginning of year	288,908	5,431	294,339	226,412
(Deficiency) excess of revenues				
over expenses	(16,536)	(2,098)	(18,634)	67,927
Purchase of property and equipment	(15,971)	15,971	—	
Net assets, end of year	256,401	19,304	275,705	294,339

The accompanying notes are an integral part of the financial statements.

Statement of cash flows Year ended March 31, 2018

	2018	2017
	\$	\$
Operating activities		
(Deficiency) excess of revenues over expenses	(18,634)	67,927
Item not involving cash		
Amortization	2,098	1,811
	(16,536)	69,738
Changes in non-cash operating working capital		
Accounts receivable	108	30,434
Prepaid expenses and deposits	30,330	3,283
Accounts payable and accrued liabilities	(9,439)	(49,811)
Deferred revenue	15,306	(65,000)
	19,769	(11,356)
Investing activity		
Purchase of property and equipment	(15,971)	_
Purchase of short-term investments	(1,638)	(81,027)
Increase in restricted cash	(314)	(227)
	(17,923)	(81,254)
Decrease in cash	1,846	(92,610)
Cash, beginning of year	62,683	155,293
Cash, end of year	64,529	62,683

The accompanying notes are an integral part of the financial statements.

1. Status and purpose of the organization

Cross Country BC (the "Association") is a not-for-profit organization incorporated under the Societies Act of British Columbia and accordingly is exempt from income tax under provisions of the Income Tax Act provided certain requirements of the Income Tax Act are met. It is not a registered charity that can issue tax receipts. Its purpose is to provide provincial programming for the continuous development of cross-country skiing programs, recreational through to competitive, to a broad cross section of the community.

2. Significant accounting policies

The financial statements are prepared in accordance with Canadian Accounting Standards for Not-For-Profit Organizations in Part III of the CPA Canada Handbook. The Association's significant accounting policies are as follows:

(a) Fund accounting

The Association reports its activities on a fund accounting basis. A fund is determined for the purpose of carrying on specific activities or attaining certain objectives in accordance with special regulations, restrictions or limitations. Each fund has its own statement of net assets, which presents the results of operations for the fund. The statement of financial position of the Association includes the assets, liabilities and net assets of all funds presented in the financial statements.

(b) Revenue recognition

The Association follows the deferral method of accounting for contributions, which include donations and government grants.

Unrestricted contributions are recorded as revenue when received or receivable if the amount to be received can be reasonably estimated and collection is reasonably assured. Government grants approved but not received at the end of an accounting period are accrued. Restricted contributions are recognized in revenue in the period in which the expenses relating to the project are incurred.

Grants or other types of assistance received for the acquisition of capital assets are deferred and amortized to revenue on the same basis as the related capital assets are amortized.

Revenue from memberships and programs are recognized when the services are provided or the goods are sold. Marketing, fundraising, and other revenue are recognized when the cash is received and the services of goods are provided.

(c) Cash and cash equivalents

Cash and cash equivalents consist of cash and investments in money market or other short-term instruments or investments with a maturity of less than 90 days. Instruments, which have a maturity greater than 90 days, are presented as short term or long-term investments accordingly.

Cash that is restricted for a specific purpose has been segregated from cash and/or cash equivalents.

Significant accounting policies (continued) 2.

(d) Capital assets

Purchased capital assets are recorded at cost. Contributed capital assets are recorded at fair value at the date of contribution. Assets acquired under capital leases are amortized over the estimated life of the assets or over the lease term, as appropriate. Repairs and maintenance costs are charged to expense. Betterments, which extend the estimated life of an asset, are capitalized. When a capital asset no longer contributes to the Association's ability to provide services, its carrying amount is written down to its residual value.

Capital assets are amortized on a declining balance basis using the following annual rates:

Asset	Rate
Vehicles	25%
Timing equipment	25%

(e) Use of estimates

The preparation of the financial statements in accordance with Not-for-Profit Standards requires management to make estimates and assumptions that affect the reported amounts of assets and liabilities and disclosure of contingent assets and liabilities at the date of the financial statements and the reported amounts of revenue and expenses during the year. Actual results could differ from those estimates. These estimates are reviewed periodically, and, as adjustments become necessary, they are reported in the statement of operations in the year in which they become known.

(f) Financial instruments

Financial instruments are recorded at fair value on initial recognition. Freestanding derivative instruments that are not in a qualifying hedging relationship and equity instruments that are quoted in an active market are subsequently measured at fair value. All other financial instruments are subsequently recorded at cost or amortized cost, unless management has elected to carry the instruments at fair value. The Association has not elected to carry any such financial instruments at fair value.

Transaction costs incurred on the acquisition of financial instruments measured subsequently at fair value are expensed as incurred. All other financial instruments are adjusted by transaction costs incurred on acquisition and financing costs, which are amortized using the straight-line method.

Contributed services

A substantial number of volunteers contribute a significant amount of their time each year to the Association. Due to the difficult nature in determining a fair value for these services, they are not recognized in the financial statements.

3. Gaming activities

Revenue earned from the Community Gaming grant is used to purchase goods and services required to provide the various programs offered by the Association during the year.

Funds held in the Association's gaming account are restricted for these future programs, and have therefore been classified as restricted cash. The balance in this account at March 31, 2018 is \$541 (\$227 in 2017).

4. Short-term investments

	2018	2017
	\$	\$
Guaranteed Investment Certificates	182,845	181,207

All investments are Guaranteed Investment Certificates held with the Royal Bank of Canada and earn interest at 1.15% maturing January 2019.

5. Capital assets

			2018	2017
		Accumulated	Net book	Net book
	Cost	amortization	value	value
	\$	\$	\$	\$
Vehicles	53,462	49,464	3,998	5,431
Timing equipment	15,971	665	15,306	
	69,433	50,129	19,304	5,431

6. Accounts payable and accrued liabilities

Included in accounts payable and accrued liabilities are government remittances payable of \$306 (\$344 in 2017), which includes amounts payable for worker's safety insurance premiums.

7. Commitments and contingencies

The Association leases premises under two lease agreements with varying lease terms. Minimum lease payments are as follows:

	Ψ
2019	18,232
2020	18,908
2021	18,908
2022	18,908
2023 and thereafter	22,611

\$

From time to time, the Association is brought forth as defendant in various lawsuits. The Association reviews its exposure to any potential litigation for which it would not be covered by insurance and assesses whether a successful claim against the Association would materially affect the financial statements of the Association. The Association is not aware of any claims brought against it that if not defended successfully would result in a material change to these financial statements.

8. Directors' and employees remuneration

No directors of the Association were remunerated for the fiscal year ending 2018.

For the fiscal year ending 2018, the Association did not pay any remuneration to employees and contractors for services in excess of \$75,000.

9. Financial risks and concentration of risk

(a) Credit risk

The maximum credit risk exposure for all of the Association's current financial assets is the carrying value of those assets.

(b) Liquidity risk

Liquidity risk is the risk that the Association will be unable to fulfil its obligations on a timely basis or at a reasonable cost. The Association manages its liquidity risk by monitoring its operating requirements. The Association prepares budget and cash forecasts to ensure it has sufficient funds to fulfill its obligations. There has been no significant change to the risk exposures from 2017.

10. Economic dependence

A significant portion of the Association's revenue is derived from direct and indirect funding from the Province of British Columbia and the Federal Government. In 2018, these revenues represented 37% (36% in 2017) of total revenue.



