

CROSS COUNTRY BC

Cross Country Canada - B.C. Division

Minutes and Reports

of the

Annual General Meeting

held

May 14, 2016

at

Kamloops, BC



CROSS COUNTRY BC

MINUTES AND REPORTS OF THE CROSS COUNTRY BC ANNUAL GENERAL MEETING KAMLOOPS, BC – May 14, 2016

CONTENTS **PAGE** NOTICE OF ANNUAL GENERAL MEETING 1 AGENDA OF THE ANNUAL GENERAL MEETING 2 3 MINUTES OF THE ANNUAL GENERAL MEETING PROGRAM REPORTS 6 Club Development Club Infrastructure 7 Membership Report 8 Report: Jake Weaver, Volunteer of the Year 10 Report: Jill Stamp, Firth Award 13 Athlete Development 15 SDP: Year at a Glance 16 Teck Regional Camp Program 18 Teck Provincial Camp Program 19 Canadian National Championship Aggregate Awards 20 Canadian National Championship Individual Medals 21 Ski S'Kool Program Report 23 2016-17 BC Ski Team & BCDS/BCTS Nominations 25 27 Coaching 2015-16 Reports: Year at a Glance 28 Officials 37 2015-16 Reports: Year at a Glance 38 Competitions 42 Teck BC Cup Series Awards 43 2016 Teck BC Championship Club Trophy 46 2016 Teck BC Midget Championships Trophy 47 Racing Rocks! 48

CCC License Holders Report	49
Number of Participants in Competitions	51
Financial	53
2015-16 Financial Statement	54
2016-17 Budget	55
2015-16 Audited Statement	56



ANNUAL GENERAL MEETING

Notice is hereby given of the

Annual General Meeting

of Cross Country BC to be held at

Thompson Rivers University Kamloops, British Columbia

Saturday, May 14, 2016

The meeting will commence at 4:00 PM



Cross Country BC

ANNUAL GENERAL MEETING Kamloops, BC May 14, 2016

AGENDA

1	CHAIRPERSONS OPENING REMARK	/ C
1.	CHAIRPERSONS OPENING REMARK	13

- 2. INTRODUCTION OF CLUB DELEGATES
- 3. ADOPTION OF AGENDA
- 4. ACCEPTANCE OF THE 2015 AGM MINUTES Kamloops, May 2, 2015
- 5. BUSINESS ARISING FROM THE MINUTES
- 6. CROSS COUNTRY BC CHAIRPERSON REPORT

7. FINANCIAL REPORT

7.1	Financial Statement	2015-16
7.2	Budget	2016-17
7.3	Cross Country BC Auditor	2016-17

8. OTHER BUSINESS

8.1 Date of 2017 CCBC AGM

9. ELECTION OF OFFICERS

- 9.1 Director-at-Large
- 9.2 Director-at-Large
- 9.3 Director-at-Large



CROSS COUNTRY BC Minutes of the CROSS COUNTRY BC ANNUAL GENERAL MEETING Kamloops, BC. May 14, 2016

The meeting was brought to order at 4:25 p.m. The following were present:

Vesta Giles Overlander Ski Club

Jim Burbee Caledonia Nordic Ski Club/CCBC Board

Derm Kennedy Kimberley Nordic Ski Club Susanne Kennedy Kimberley Nordic Ski Club Clark Weber Fernie Nordic Society

Jeff Sim Hollyburn Cross Country Ski Club/CCBC Board

Kevin Pettersen Caledonia Nordic Ski Club

Barry Allen Telemark Nordic Club/CCBC Board

Dana Manhard Overlander Ski Club

Reid Carter Hollyburn Cross Country Ski Club/CCBC Board

Phil Wallensteen Larch Hills Nordic Society
Wannes Luppens CCBC Executive Director

Dennis Wu CCBC Administration and Communications Coordinator

The above also attended the Club Development Workshop on Saturday, 14th May including:

Barb Matfin 100 Mile Nordic Ski Society Maryanne Capnerhurst 100 Mile Nordic Ski Society

Murray Farbridge Nickel Plate Cross Country Ski Club

1. CHAIRPERSONS OPENING REMARKS

Jim Burbee welcomed everyone to the meeting.

2. INTRODUCTION OF CLUB DELEGATES

Introductions held during club workshop.

3. ADOPTION OF AGENDA

Motion: "That the agenda be accepted as distributed".

4. ACCEPTANCE OF MINUTES FROM THE 2015 AGM, KAMLOOPS (May 2, 2015)

Motion: "That the minutes of the 2015 AGM in Kamloops be accepted as presented".

Kevin Pettersen/Barry Allen

Carried

5. BUSINESS ARISING FROM THE MINUTES

None

6. CROSS COUNTRY BC CHAIRPERSON REPORT

Jim Burbee acknowledged the good work done by the CCBC staff throughout the season.

7. FINANCIAL REPORT

7.1 The 2015-2016 Financial Statement was presented and discussed.

Motion: "To approve CCBC 2015-16 unaudited financial statement."

Reid Carter/Clark Weber

Carried

- 7.2 The 2016-2017 Budget was presented and discussed.
- 7.3 Auditor:

Motion: "That KPMG be retained as CCBC Auditor for 2016-17"

Barry Allen/Vesta Giles

Carried

8. OTHER BUSINESS

8.1 Date and Location of 2017 CCBC AGM

The date and location of the 2017 Club Development Workshop and Annual General Meeting will be in Kamloops: tentative May 13th weekend.

9. ELECTION OF OFFICERS

The elections were conducted by Barry Allen.

Returning members completing year 2 of 2:

Chairperson – Mark Richards (Black Jack)

Director-at-Large – Leslie-Jean McMillan (Bulkley Valley)

Director-at-Large – Barry Allen (Telemark)

Director-at-Large – Darrin Markvardsen (Black Jack)

The following members were nominated and were elected by acclamation:

Director-at-Large – Reid Carter (Hollyburn)

Director-at-Large – Jeff Sim (Hollyburn)

Director-at-Large – Jim Burbee (Caledonia)

10. ADJORNMENT

Motion: "That the 2016 AGM be adjourned."

Phil Wallensteen

Adjourned: 5:15 p.m.

2015-16 YEAR END REPORT



Cross Country BC Club Development

Public Service Announcements Promotions Club Website Local Newspaper Brochures • facilities Daily Trail Reports Chair programs Radio Backcountry Skiing Cabins/Chalets construction and maintenance Organized Tours Chair Club Records
• Meeting
Minutes
• Policies Membership Registrar Secretary Registrar Email News Bulletins Trail Passes Newsletter Treasurer New Year's Ski Club Socials Chair Social Activities Excursions • to other ski Lantern Ski Club to eventsski tours Year End Wrapup Other... areas Athlete Development Programs for Athletes With a Disability Masters Racing Adult Skill Dev.
Programs
• Womens Ski
Fest
• Learn to Parents & Tots Senior Racing Team Junior Racing Team Jackrabbit
 Track Attack Bunnyrabbit CL.UB Chair Ski S'Kool Loppet Camps SDP Team Fundraising **Bottle Drives** Sponsorship Chair Ski Swap Other... Bingo Chairperson Club Races
Regional
Clups
Mupget
Champs
Prov/Terr
Winter Games
Prov/Terr
Cups
West/East
Canadian Officials Dev.
• CCC Officials
Certification
Program Champs International **Fournaments** Chair Event Hosting Ski for Light Mentoring Champs National Loppets Races Races · Ski Program

ICC
Community
Coach
L2T (Dryland)
L2T (OnT2T (OnSnow)
Comp-Dev
High
Performance
Performance Coaching Development Local Clinics

• ski prep.

• technique Coaching Certification Chair Mentoring Practical Training National Trail System development & maintenance lit trails maintenance
grooming &
tracksetting Day Lodge construction and maintenance Grooming
• equipment
purchase & Chair Trails & Facilities Management Playground Trail Maps Security

8.3.1 Example Full Service Club Infrastructure



Membership Report 2015-16 Season

Name of Club	<u>06-07</u>	<u>07-08</u>	<u>08-09</u>	<u>09-10</u>	<u>10-11</u>	<u>11-12</u>	<u>12-13</u>	<u>13-14</u>	<u>14-15</u>	<u>15-16</u>
Arrow Lakes CC Ski Club	44	28	33	24	35	29	28	32	24	25
Bear Mountain CC Ski Club	61	78	80	133	132	106	144	162	159	147
Black Jack CC Ski Club	581	503	577	633	719	617	678	727	710	722
Bulkley Valley CC Ski Club	664	637	675	720	698	702	638	606	571	599
Caledonia Nordic Ski Club	1146	1236	1433	1592	1623	1618	1822	1873	1633	1437
Callaghan Valley CC Ski Club	0	10	10	10	10	10	10	10	11	11
Cariboo Ski Touring Club	323	390	362	414	404	402	473	521	505	370
Castlegar Nordic Ski Club	551	474	453	525	657	657	707	849	0	0
China Ridge CC Ski Assoc.	25	36	59	92	87	87	100	0	0	0
Clinton Snow Jockey Club	15	16	15	21	25	15	10	21	17	18
Dunster Jackrabbits	12	0	0	0	0	0	0	0	0	0
Elkford Nordic Ski Club	54	57	54	39	39	33	28	67	35	31
Fernie Nordic Society	220	206	175	142	145	219	341	389	573	751
Fort Nelson CC Ski Club	56	42	55	73	32	46	76	67	77	70
Golden Nordic Ski Club	260	359	399	501	561	471	503	604	592	592
Highland Valley Outdoor Ass'n	42	28	24	21	10	10	31	24	26	10
Hollyburn CC Ski Club	542	537	488	522	540	550	600	634	649	483
Kaslo Nordic Club	0	0	0	0	0	10	81	80	111	103
Kimberley Nordic Ski Club	356	379	369	618	753	926	1020	1059	897	1054
Larch Hills Ski Club	916	931	969	982	868	946	975	978	968	1041
Mackenzie Nordiques	173	230	141	120	150	133	143	142	99	97
Manning Nordic	0	0	0	0	0	0	0	0	0	26
McKinney Nordic Ski Club	49	43	49	49	45	41	48	45	36	47
Morice Mountain Nordic Ski Club	115	107	201	209	170	141	225	188	201	208
Murray Ridge Nordic Ski Club	14	13	0	0	0	0	0	0	0	0
Nechako Nordics	61	49	54	73	64	65	69	66	58	53
Nelson Nordic Ski Club	748	756	744	768	673	702	705	800	738	720
Nickel Plate Cross Country Ski Club	510	567	513	552	626	617	611	641	557	559
Nordic Racers	243	277	278	241	319	320	368	280	229	177
Nordic Wrecks	190	170	155	138	132	97	121	120	0	0
North Thompson Rec Society	53	48	60	53	29	14	24	10	10	12
Omineca Ski Club	303	322	300	319	260	277	273	256	276	239

Name of Club	<u>06-07</u>	<u>07-08</u>	<u>08-09</u>	<u>09-10</u>	<u>10-11</u>	<u>11-12</u>	<u>12-13</u>	<u>13-14</u>	<u>14-15</u>	<u>15-16</u>
100 Mile Nordic Ski Society	104	92	87	100	159	157	140	190	135	159
Overlander Ski Club	616	531	448	524	575	516	538	682	605	550
Revelstoke CC Ski Club	349	353	332	356	459	492	499	587	658	685
Sea to Sky Nordics Ski Club	0	209	143	54	65	78	111	122	211	187
Skmana Ski Club	42	39	57	39	86	97	80	88	10	11
Snow Valley Nordic Ski Club	139	176	199	251	301	360	343	328	324	331
Sovereign Lake Nordic Club	1676	1639	1458	1430	1606	1673	1594	1709	1681	1612
Spud Valley Nordic Association	79	53	85	100	116	106	89	104	120	117
Stikine Nordic CC Ski Club	20	25	15	0	0	0	0	0	0	0
Strathcona Nordic Ski Club	466	512	466	406	402	431	490	461	400	322
Sun Peaks Nordic Club	0	0	0	0	0	0	153	121	99	63
Sunset Ridge Ski Society	56	40	24	16	10	29	10	10	10	72
Telemark Nordic Club	933	891	963	939	1003	994	988	1071	1077	1038
Tetrahedron Outdoor Club	0	0	35	209	225	230	236	212	164	122
Toby Creek CC Ski Club	87	84	93	223	213	156	165	306	280	257
Topley Jackrabbits	26	0	0	0	0	0	0	0	0	
UBC Nordic Ski Club	14	13	10	10	11	10	14	19	14	0
UNBC CC Ski Club	13	0	0	0	0	0	0	0	0	0
Valhalla Hills Nordic Ski Club	16	10	10	10	15	42	39	53	39	46
Vancouver Skiers Touring Club	202	220	192	201	229	191	198	179	194	240
Wells Gray Outdoor Club	145	137	135	108	141	110	138	156	104	110
Whiskey Jack Nordic Ski Club	85	76	76	64	87	71	69	91	102	116
Whistler Nordic Ski Club	212	257	275	265	273	269	222	158	163	130
Williams Lake CC Ski Club	173	224	207	209	141	142	198	213	214	214
Wolverine Nordic Association	110	111	73	0	0	0	0	0	0	0
Yellowhead Outdoor Rec. Assoc.	10	10	10	10	0	0	0	0	0	0
Yellowhead Ski Club	20	15	30	38	73	83	48	34	35	64
Overall Membership Totals	13920	14246	14148	15146	15996	16098	17214	18145	16401	15927

Total number of clubs in:

2015-16: 48

2014-15: 48

2013-14: 50

2012-13: 51

2011-12: 50

2010-11: 49

2009-10: 50

2008-09: 52

2007-08: 52

2006-07: 53

2005-06: 50

Volunteer Profile: Jake Weaver

Cross Country Canada 2016 Volunteer of the Year Award

Jake has selflessly dedicated thousands and thousands of volunteer hours to coaching the sport of cross-country skiing. He has been the driving force behind the success of his club's athlete development program and has played an important role in the evolution of Cross Country BC's 'high performance' programming. He has also been an important influence in the LTAD-alignment of both his club and division athlete development programs. Most notably, however, Jake is a team builder who encourages collaboration among BC clubs and coaches to allow all athletes the best possible opportunity to achieve their potential.

Below lists some of the ways in which Jake has contributed to the sport.

Coach

- Hollyburn Cross Country Ski Club Bunnyrabbits (2000s)
- Hollyburn Cross Country Ski Club Jackrabbits (2000s)
- Hollyburn Cross Country Ski Club Track Attack program (2000s)
- Hollyburn Cross Country Ski Club Head Coach (2009 to present)
- Lead role in organizing and delivering CCBC Regional (Coast) Camp Program (2009 to present)
- BC Ski Team Assistant Coach (2009 to present)
- NCCP Level 3 coaching certification (2009); then took new NCCP system training through to NCCP Comp-Dev trained (2013)
- Continually taking advantage of opportunities to increase his coaching expertise, to be mentored and to mentor others
- Encouraging and mentoring club coaches and other key club volunteers (currently hosting/mentoring a young coach from France on a four month internship)

Board of Directors/Committees

- Hollyburn Cross Country Ski Club Board of Directors (2005 to present)
- Callaghan Valley Training Centre Board of Directors (2007-2015)
- CCBC Athlete Development Committee (2007 to present)
- CCC High Performance Committee (2010 to present)

Testimonials

Chris Manhard, CCBC Provincial Coach

Jake is an outstanding coach and example to all of us for his commitment to and tireless efforts on behalf of cross country skiing.

Dirk Rohde, Hollyburn Cross Country Ski Club Chairperson

Jake is one of the main reasons for the successful development of young racers in our region. Hollyburn Cross Country Ski Club has transformed from being a Jackrabbit club (formerly the Hollyburn Jackrabbits) that sent those skiers that were interested in racing to other clubs when they turned 12, to having one of the top junior teams not just in BC, but in Canada as well. Jake is the driving force behind this group of racers and coaches.

- ✓ He started out in the early 2000s just wanting to help out when a coach did not show up for a session, and has now developed into a well-qualified high-level coach, devoting many hours to the required training, seminars and experience.
- ✓ He was key in program planning for the club. This included taking the club from a limited number of weekend-only sessions to a race team that trains week-long and year-round.
- ✓ He also played a large part in planning all the club programs so that they are fully integrated and participants can transfer smoothly to the next level, be it competitive or recreational. He helped to identify issues and make changes so that as many children as possible would feel they were an important part of the club and team not an easy task to say the least given the wide range of needs.
- ✓ Jake has been on the Hollyburn club executive for many years. He devotes many hours to non-coaching related activities for the club as well.
- ✓ In 2010, Jake took on the role of Head Coach. Despite having a full-time dental practice, Jake has contributed so much of his time in his coaching position, year-round and with many late nights, that it could easily be another full-time job on its own. And he has chosen to do this without remuneration of any kind!
- ✓ He takes a one-on-one approach with each racer, starting with speaking with those interested in joining the race team to see if and how they will fit in and then discussing long-term and short-term goals and training plans directly with each skier.
- ✓ He has made a point of developing a team that works together and supports each other. He has also developed a team that gives back to the club, helping out with the younger skiers.
- √ I'm not sure where Jake finds the time. It is not unusual to see e-mails from him well after midnight, and he volunteers with a track and field team as well and has taken on various roles at the provincial and national levels of cross country skiing.
- ✓ He has made a point of ensuring all skiers do well, both in the region and internationally. He introduced Emily Weekes, who is a top Paralympic skier, to the sport. He has welcomed skiers from other countries into his home and into our race team.
- ✓ He has mentored a cohesive team of coaches that work with him.
- ✓ It seems that every year for many years now has been more successful than the previous one, to the point in the 2015/16 season where one of the Hollyburn racers (Annika Richardson) was chosen as the only Canadian girl for the Youth Olympic Games, another (Anna Goodwin) qualified for the Canadian Junior B European Tour, several qualified for various divisional and national teams and the club placed third in the club Junior Aggregate rankings at Nationals. We would not be at this point without Jake's devotion.

Jeff Sim, Hollyburn Cross Country Ski Club coach

Jake has been a tireless volunteer with the Hollyburn Cross Country Ski Club for as long as I can remember – and that's at least 14 years. I've outlined a few of the many ways he has contributed below:

✓ Jake has always recognized the different ways his athletes learn and perform and approaches

- coaching in a holistic way that looks to ways to improve his athletes as individuals, as athletes, as teammates. In doing so, he has significantly contributed to growing our community of Cross Country Skiers and our community as a whole.
- ✓ Jake coaches from a philosophy of working collaboratively with other coaches in BC and Canada to allow all athletes to achieve their best performances. He has successfully broken down barriers and improved collaboration so that what may have previously been well-guarded secrets (wax of the day), more often than not; BC coaches are sharing information and helping each other.
- ✓ Jake devotes an unbelievable amount of time personal time, time away from his other career of Dentistry, and time away from family to volunteer coaching and athlete advocacy. If he were a paid coach, he would be working much more than a full-time position.
- ✓ Jake has fun at what he does and has told me many times how satisfying it is for him to be helping his athletes become great adults who pass along his love for the sport and for good sportsmanship.
- ✓ As a volunteer, Jake has brought about positive change to sport nationally, provincially, and locally.

Morna Fraser, Hollyburn Cross Country Ski Club coach

Jake has been an inspirational leader in the in the Hollyburn Cross Country Ski Club for many years.

- ✓ While Birgit, Jake's wife, was the first in their family to start coaching for the club, Jake soon became involved in coaching as his children's interest in cross country skiing grew. Now his son Fred is also coaching.
- ✓ Jake led the club race team for years and officially took over the role of head coach in 2009, consistently leading the race team to new heights.
- ✓ He has also been integral in restructuring club programming to better align with the LTAD model.
- ✓ Jake has been instrumental in attracting and supporting key volunteers to key roles throughout the club.
- ✓ Jake has effectively recruited a support team around him and developed an amazing model for traveling large distances to races and keeping the athletes well fed.

As one of the key race team coaches recently said at a team wrap up - "Thank you for thanking us Jake, but you're the one we should be thanking, because whatever we do, we can always see that you're five steps ahead."

Jake's lack of need for sleep, unflappable manner, consistency, passion, intellect, and ability to find and develop mentoring opportunities are some of the qualities which have made him the excellent coach he is today.

Volunteer Profile: Jill Stamp Cross Country Canada 2016 Firth Award

Jill Stamp has been a corner stone of the racing scene both in Kelowna and BC for nearly 20 years. She is active in officiating, timing, fundraising, and supporting her local race team through tireless volunteering.

"The races do not run without Jillian Stamp"-- Gerry Morrison, Past President, Telemark Nordic Club.

Jill's warm manner, bubbly energy and attention to detail ensure that an event takes place without a hitch. One of the things that all of us who work with her appreciate, is that she doesn't take herself, or the task too seriously. There is always time for a laugh. Her low-key style of leadership inspires others to help get the job done.

Jill and her family moved to Kelowna and joined the Telemark Nordic Club in the winter of 1998. She and her husband James immediately became key volunteers involved in organizing and supporting the fledgling Jackrabbit program and running the club website. Next they began building a race team and a race program, Telemark's "Racing Rabbits".

Jill's generous donation of thousands of hours and her race organizing expertise to the Telemark Nordic Club and Cross Country BC has had an important role to play in growing successful local and provincial junior racing programs. For example, in 2001, with only three weeks notice, Jill was asked to be the race secretary for BC's first-ever Midget Championships, which was also Telemark's first major event. The race was a big success and has spurred a tradition that the BC Midget Championships is one of the best events in the province each year. Jill was later involved in organizing that event a second time in Kelowna, and has aided in the timing and the organization of the race many other years.

In addition, Jill has been Competition Secretary and Chief of Timing multiple times for Okanagan Cup, BC Cup, Western Canadian Championships and NorAm Series races for both the Telemark Nordic Club and nearby Sovereign Lake and Nickel Plate clubs.

For every event that she organizes, Jill works for months prior to develop a plan and a schedule, recruit key volunteers, coordinate athletes and coaches, register athletes, coordinate sponsorship, submit funding grants and manage a sizeable event budget.

Jill has been a major contributor to the success of events at the local, regional, provincial and Western Canada levels. Her deep knowledge of the sport, timekeeping and organization, has made her a go-to resource for others planning and running similar events. When other races go off the rails, (as can occasionally happen), her ability to trouble shoot and fix timing problems is remarkable

Summary of Contributions

Competition Secretary for the following events:

- **Kelowna Apple Loppet** (12 consecutive years from 2004-2016).
- Multiple Okanagan Cups, BC Cups, BC Midget Championships and BC Championships since 2002
- **BC Championships in 2014 and 2015**. These two BC Championship races were particularly strong events. They were well attended by American teams and clubs, and totaled more than 500 participants each year.
- 2003 World Junior Trials. This was the first national-level event held at Telemark.
- 2011 International Children's Games
- **2011 NorAm/Western Canadian Championships.** 600 participants

Technical Delegate many times (BC Midget Championships and BC Winter Games)

2010 Olympic Winter Games. Timekeeping official for all Cross Country events.

CCBC Officials Development Committee member. Within Cross Country BC Jill is known as a "go to person" for those seeking help on how to run events.

ZONE4 Race Management Clinics. Jill was responsible for developing the curriculum and course materials used by herself and others to deliver Cross Country BC's Zone 4 timekeeping clinics.

Secretary to the parent committee for the Telemark Junior Racers (2011-2014). Parent leader for many, many race team trips organizing accommodation, flights and food.

2015 - 16
YEAR END REPORT



Cross Country BC Athlete Development Program

SKILL DEVELOPMENT PARTICIPANT ENROLLMENT

Year	06-07	07-08	08-09	09-10	10-11	11-12	12-13	13-14	14-15	15-16
Northern Zone	547	578	608	649	565	627	751	768	668	674
Coast Zone	505	536	573	627	599	627	633	612	681	551
Okanagan Zone	613	622	600	646	645	566	633	702	676	646
Kootenay Zone	194	207	228	217	261	311	369	403	421	411
Total Participation	1859	1943	2009	2139	2070	2131	2386	2485	2446	2282

SKILL DEVELOPMENT PROGRAM CLUB ENROLLMENT

Year	06-07	07-08	08-09	09-10	10-11	11-12	12-13	13-14	14-15	15-16
Northern Zone	10	10	11	11	11	10	11	11	10	11
Coast Zone	4	5	6	6	6	6	6	6	6	6
Okanagan Zone	8	8	8	8	8	7	8	8	8	8
Kootenay Zone	5	6	5	6	6	8	8	8	8	7
Total Clubs	27	29	30	31	31	31	33	33	32	32

BREAKDOWN BY ZONE

Northern Zone	06-07	07-08	08-09	09-10	10-11	11-12	12-13	13-14	14-15	15-16
Bear Mountain Nordic Ski Ass'n	0	0	14	27	18	22	38	34	36	35
Bulkley Valley CC Ski Club	84	98	97	101	83	111	98	111	112	111
Caledonia Nordic Ski Club	179	161	197	217	192	200	242	252	224	231
Cariboo Ski Touring Club	46	49	49	28	27	50	67	89	61	60
Mackenzie Nordiques	37	41	29	30	42	27	27	20	13	15
Morice Mtn Nordic Ski Club	21	22	31	36	28	0	36	35	0	35
Nechako Nordics	51	39	46	58	48	52	57	52	37	31
Omineca Ski Club	64	87	68	54	43	65	65	53	60	44
100 Mile Nordic Ski Society	27	23	15	23	29	36	28	36	29	11
Snow Valley Nordic Ski Club	15	27	33	40	36	41	58	48	55	62
Williams Lake CC Ski Club	23	31	29	35	19	23	35	38	41	39
Total Participants	547	578	608	649	565	627	751	768	668	674
Total Clubs	10	10	11	11	11	10	11	11	10	11

Coast Zone	06-07	07-08	08-09	09-10	10-11	11-12	12-13	13-14	14-15	15-16
Hollyburn CC Ski Club	280	240	217	238	237	226	236	244	257	188
Spud Valley Nordics	33	43	59	82	88	86	70	80	87	82
Sea to Sky Nordic Ski Club	0	36	55	25	28	42	56	61	91	105
Strathcona Nordic Ski Club	150	157	143	125	117	120	127	128	106	71
Tetrahedron Outdoor Club	0	0	11	68	48	60	57	49	54	36
Whistler Nordic Ski Club	42	60	88	89	81	93	87	50	86	69
Total Participants	505	536	573	627	599	627	633	612	681	551
Total Clubs	4	5	6	6	6	6	6	6	6	6

Okanagan Zone	06-07	07-08	08-09	09-10	10-11	11-12	12-13	13-14	14-15	15-16
Barriere Outdoor Club	38	29	37	35	11	0	0	0	0	0
Larch Hills Nordic Society	117	149	137	150	137	147	172	175	197	147
Nickel Plate CC Ski Club	50	71	57	53	71	60	65	76	65	70
Overlander Ski Club	106	93	68	83	75	31	42	53	49	44
Revelstoke Nordic Ski Club	51	54	61	82	92	70	82	83	78	90
Sovereign Lake Nordic Ski Club	129	103	122	114	122	120	108	117	97	111
Sun Peaks Nordic Club	0	0	0	0	0	0	17	24	29	26
Telemark Nordic Club	95	92	92	107	114	116	130	147	137	136
Wells Gray Outdoors Club	27	31	26	22	23	22	17	27	24	22
Total Participants	613	622	600	646	645	566	633	702	676	646
Total Clubs	8	8	8	8	8	7	8	8	8	8

Kootenay Zone	06-07	07-08	08-09	09-10	10-11	11-12	12-13	13-14	14-15	15-16
Black Jack CC Club	40	35	76	42	65	69	72	72	82	89
Fernie Nordic Society	0	12	24	17	27	51	72	86	66	68
Golden Nordic Ski Club	46	49	39	37	42	23	17	17	33	40
Valhalla Hills Nordic Ski Club	0	0	0	0	0	20	23	29	23	29
Kaslo Nordic Ski Club	0	0	0	0	0	5	23	32	49	0
Kimberley Nordic Ski Club	25	25	0	23	37	49	62	46	45	63
Nelson Nordic Ski Club	57	71	58	62	49	54	54	69	57	57
Toby Creek Nordic Ski Club	26	15	31	36	41	40	46	52	66	65
Total Participants	194	207	228	217	261	311	369	403	421	411
Total Clubs	5	6	5	6	6	8	8	8	8	7

TECK REGIONAL CAMP PROGRAM 2015

DATE	REGION	COMMUNITY	HOST CLUB	CCBC COACH	F	М	TOTAL
May 1-3	Coast	Courtenay	Strathcona	Andrea Stapff	18	25	43
July 10-12	Coast	Whistler	Hollyburn	Jake Weaver	9	9	18
Sep 11-13	Okanagan	Vernon	Telemark	Adam Elliot	24	9	33
Sep 11-13	Coast	Campbell River	Strathcona	Andrea Stapff	19	23	42
Sep 25-27	Kootenay	Kimberley	Kimberley	Frank Ackermann	18	9	27
Oct 2-4	Coast	Whistler	Hollyburn	Jake Weaver	20	21	41
Oct 2-4	Northern	Prince George	Caledonia	Chris Manhard	22	28	50
Nov 27-29	Northern	Smithers	Bulkley Valley	Graeme Moore	32	19	51
Nov 27-29	Okanagan	Vernon	Telemark	Adam Elliot	33	33	66
Dec 4-6	Okanagan	Vernon	Larch Hills	Abbi May	40	23	63
Dec 4-6	Kootenay	Coast	Golden	Ghislain Delaplante	8	8	16
Dec 4-6	Coast	Whistler	Hollyburn	Maria Lundgren	17	18	35
Dec 28-31	Coast	Courtenay	Strathcona	Andrea Stapff	24	28	52

TOTAL REGIONAL CAMP PARTICIPATION

537

PROVINCIAL TRIP PROGRAM 2015-2016

DATE	EVENT	COMMUNITY	HOST CLUB	CCBC COACH	М	F	TOTAL
March 16-27	Nationals	Whitehorse	Whitehorse	Chris Manhard	9	6	15

PROVINCIAL CAMP PROGRAM

Provincial Camps 2015-2016	Date	Community	М	F	Total
CVTC/BCST/BCDS Spring Snow Camp	May 14-18	Vernon	18	14	32
BCTS Summer Dryland Camp	June 4-7	Whistler	10	17	27
CVTC/BCST/BCDS Haig Glacier Camp	July 5-13	Canmore	10	9	19
BCDS Haig Glacier Camp	July 22-27	Canmore	4	5	9
BCST Sweden Camp	July 24-Aug 9	Sweden	2	3	5
CVTC/BCST/BCDS Summer Camp	Aug 30-Sept 6	Whistler	11	9	20
BCTS Fall Dryland Camp	Sept 3-6	100 Mile House	17	18	35
CVTC/BCST/BCDS Fall Dryland Camp	Sept 16-20	Revelstoke	17	22	39
CVTC/BCST/BCDS Snow Camp	November 11-15	Vernon	20	18	36
BCTS Fall Snow Camp	November 12-15	Vernon	18	25	43
TOTAL PROV	VINCIAL CAMP PARTI	CIPATION	127	140	267

CANADIAN NATIONAL CHAMPIONSHIP AGGREGATE AWARDS

2016 Haywood Nationals Individual Aggregates by YOB:

U23 Men

1st David Palmer – Black Jack Cross Country Ski Club 4th Julien Locke – Black Jack Cross Country Ski Club

JrM - 1997

2nd Gareth Williams – Telemark Nordic Club

JvB - 2000

1st Remi Drolet – Black Jack Cross Country Ski Club 4th Konrad Van Varseveld – Larch Hills Nordic Society 5th Michael Murdoch – Whistler Nordic Ski Club

JvB - 2001

4th Ian Oliphant – Sovereign Lake Nordic Ski Club 5th Joe Davies – Whistler Nordic Ski Club

JrW 1996

4th Megan Evans – Revelstoke Nordic Ski Club

JrW 1997

4th Katie Weaver – Hollyburn Cross Country Ski Club

JG - 1998

2nd Hannah Mehain – Sovereign Lake Nordic Ski Club 3rd Annika Richardson – Hollyburn Cross Country Ski Club

JG - 1999

1st Kaia Andal – Caledonia Nordic Ski Club 2nd Jenna Sim – Hollyburn Cross Country Ski Club 3rd Anna Goodwin – Hollyburn Cross Country Ski Club

JvG - 2000

2nd Bentia Peiffer – Whistler Nordic Ski Club 5th Alana Brittin – Revelstoke Nordic Ski Club

JvG - 2001

1st Molly Miller – Kimberley Nordic Ski Club 3rd Julia Brown – Larch Hills Nordic Society 5th Marielle Ackermann – Kimberley Nordic Ski Club

TOTAL INDIVIDUAL MEDALS AT CANADIAN NATIONAL CHAMPIONSHIPS

YEAR	1ST	2ND	3RD	TOTAL MEDALS
1995	3	4	3	10
1996	1	6	2	9
1997	5	3	3	11
1998	2	4	1	7
1999	4	3	3	10
2000*	0	6	3	9
2001	1	4	3	8
2002	0	0	4	4
2003	2	1	3	6
2004	0	3	3	6
2005	1	1	1	3
2006	0	0	0	0
2007	0	3	2	5
2008	2	2	7	11
2009	2	9	1	12
2010	6	5	1	12
2011	6	5	1	12
2012	9	4	4	17
2013	8	4	4	16
2014	4	1	5	10
2015	9	6	7	22
2016	7	10	8	25

^{**} indicates the year Canadian Junior Championship changed to Canadian Championships

Top 10 Results: 2006-14 2007-21 2008-40 2009-32 2010-36 2011-55 2012-57 2013-46 2014-52 2015-53 **2016-74**

TOTAL INDIVIDUAL PARA-NORDIC MEDALS AT CANADIAN NATIONAL CHAMPIONSHIPS

YEAR	1ST	2ND	3RD	TOTAL MEDALS	# OF IND. MEDAL WINNERS
2006	4	1	0	5	3
2007	4	4	2	10	5
2008	3	7	4	14	5
2009	0	0	0	0	0
2010	0	0	0	0	0
2011	1	1	1	3	3
2012	0	0	0	0	0
2013	3	4	5	12	5
2014	0	0	0	0	0
2015	8	2	3	13	13
2016	8	1	0	9	9

SKI S'KOOL PROGRAM

Number of students in the Ski S'Kool Program that fit the below criteria:

- ✓ A "Learn to Ski" program for elementary school age children (grades 1-7).
- ✓ The program is managed by a CCBC club and is delivered by "club" coaches.
- ✓ The program is held at the club facility or at the commercial (or other) facility used by the club to deliver its other programs.
- ✓ A minimum of 2 sessions per school per season

	Name of CCBC Club	Community	School District	# of student visits	# of visits per student
1	Bulkley Valley CC Ski Club	Smithers	SD#54	1632	2 - 3
2	Caledonia Nordic Ski Club	Prince George	SD#57	2236	1 -5
3	Cariboo Ski Touring Club	Quesnel	SD#28	1006	2 - 6
4	Fernie Nordic Society	Fernie	SD#5	224	5
5	Golden Nordic Ski Club	Golden	SD#6	840	1 - 4
6	Nelson Nordic Ski Club	Nelson	SD#8	1550	1 - 9
7	Nickel Plate CC Ski Club	Penticton	SD#67,93 &53	1615	3
8	Overlander Ski Club	Kamloops	SD#73,58	933	1 - 3
9	Revelstoke Nordic Ski Club	Revelstoke	SD#19	323	4
10	Sovereign Lake Nordic Club	Vernon	SD#22,23 & 83	3176	1 - 5
11	Spud Valley Nordic Club	Pemberton (for Sea to Sky Corridor)	SD#48	2403	1 - 7
12	Strathcona Nordic Ski Club	Courtenay	SD#71 &72	2868	1 - 4
13	Toby Creek Nordic Ski Club	Invermere / Windermere	SD#6	683	3 - 5
14	Telemark Ski Club	Kelowna/West Kelowna	SD#23	3600	1-6
15	Blackjack CC Ski Club	Rossland	SD#20	600	3
			TOTAL	23689	

Schools that participated in each School District (SD):

School	Name of School(s)
District	
SD#54	Lake Kathlyn, Muheim, St Joseph's, Bulkley Valley, Walnut Park
SD#57	Cedars, Hart Highlands, College Heights, Harwin, Immaculate Conception, Lac Des Bois, Highglen, Harwin, Pinewood, Pineview, Polaris, Southridge, Foothills, Heather Park, Edgewood, Spruceland, Westwood, Rob Brent, Vanway, Van Bien
SD#28	Nazko, Wells, Carson, Voyageur, Lakeview, Bouchie Lake, Riverview, St Anns, Dragon Lake, North Cariboo Christian
SD#6	Windermere Eelementary, Elieen Madson, Edgewater, Lady Grey, Nicholson, Alexander Park
SD#8	Adam Robertson, Blewett, Brent Kennedy, Ecole des Sentiers-Alpins, Hume, Nelson Waldorf, Rosemont, South Nelson, St Joseph, Winlaw, Adam Roberston Elementary, Redfish, Trafalgar, Wildflower, Yuqan Nukiy
SD#67, 93	Carmi, Columbia, Concordia Lutheran, Giant's Head, Holy Cross, Home Learners, Kaleden, Naramata,
& 53	Okanagan Falls, Parkway, Queen's Park, Trout Creek, Uplands, West Bench, Wiltse, Home Learners, Pentitcton Christian, Ecole Entre Lacs, Outma Sqilx'w, Ecole Entre Lacs, Summerland Montessori, Similkameen
SD#73	Dallas, Dave Thompson, South Sahali, St Anne's Academy, Ecole lloyde George, Stuart Wood, Marion Schilling, RL Clemitson, Pac Way, Parkcrest, McGowan, Raleigh, Dallas, Logan Lake, Juniper, Summitt, Dufferin, Aberdeen.
SD#58	Bench, Nicola Canford
SD#19	Columbia Park Elementary, Mt. Begbie Elementary, Arrow Heights Elementary
SD#22, 23 & 83	Aberdeen Hall, Bearisto, Coldstream, Falkland, Fulton, Hillview, Highland Park, Harwood, Inglis, Kalamalka, Kidston, Lavington, Okanagan Landing, Oyama, Peter Greer, Silver Star, Spring Valley, Vernon Christian, V-Learn, Veron Secondary
SD#48	Cedar Valley, Ecole la Passerelle, Garibaldi Highlands, Mamquam, Myrtle Philip, Signal Hill, Spring Creek, Squamish, Stawamus, Valleycliffe, Xit'olacw, Whistler Waldorf, Don Ross
SD#71 & 72	Airport Elementary, Ecole Puntledge Park, Saltwater, Ocean Grove, Royston, Arden, Cumberland
SD#6	Windermere Valley Elementary, Eileen Madson Elementary
SD#5	Isabella Dicken Elementar
SD#20	Rossland Summit, Seven Summits, Ecole des Sept-Sommets

BC TEAM NOMINATIONS 2016-2017

BC SKI TEAM

Alana Brittin (Revelstoke Nordic Ski Club)
Alexander Corbett (Larch Hills Nordic Society)
Alexander McDonald (Sun Peaks Nordic Club)
Andrew Nash (Larch Hills Nordic Society)

Annika Richardson (Hollyburn Cross Country Ski Club)

Anna Goodwin (Hollyburn Cross Country Ski Club)

Annika Ackerman (Kimberley Nordic Ski Club)

Benita Peiffer (Whistler Nordic Ski Club)

Beth Granstrom (Revelstoke Nordic Ski Club)

David Walker (Telemark Nordic Club)

Fran Vukonic (Hollyburn Cross Country Ski Club)

Eliza Jane Kitchen (Telemak Nordic Club)
Gareth Williams (Telemark Nordic Club)

Hamish Woods (Bulkley Valley Cross Country Ski Club)

Hannah Mehain (Sovereign Lake Nordic Club)
Jenna Sim (Hollyburn Cross Country Ski Club)
Julien Locke (Black Jack Cross Country Ski Club)

Kaia Andal (Caledonia Nordic Ski Club)

Katie Weaver (Hollyburn Cross Country Ski Club)
Kelsey Truran (Hollyburn Cross Country Ski Club)
Kieran Lumb (Hollyburn Cross Country Ski Club)
Kayden Sim (Hollyburn Cross Country Ski Club)
Konrad VanVarseveld (Larch Hills Nordic Society)
Michaela McLean (Black Jack Cross Country Ski Club)

Michael Murdoch (Whistler Nordic Ski Club)

Molly Miller (Kimberley Nordic Ski Club)

Rachel May (Larch Hills Nordic Society)

Remi Drolet (Black Jack Cross Country Ski Club)

Tallon Noble (Strathcona Nordic Ski Club)

BC DEVELOPMENT SQUAD

Ben Shipley (Telemark Nordic Club)

Carson Bassett (Sovereign Lake Nordic Club

Cole Turner (Williams Lake Cross Country Ski Club)

Conor McGrady (Strathcona Nordic Ski Club)

David Bakker (Larch Hills Nordic Society)

Elizabeth Elliot (Revelstoke Nordic Ski Club)

Erik Brosch (Revelstoke Nordic Ski Club)

Hanneli Ladyman (Overlander Ski Club)

Ian Williams (Telemark Nordic Club)

Ian Oliphant (Sovereign Lake Nordic)

Jesse Smids (Bulkley Valley Cross Country Ski Club)

Joe Davies (Whistler Nordic Ski Club) Jordon Bax (Caledonia Nordic Ski Club)

Julia Brown (Larch Hills Nordic Society)

Kate Granstrom (Revelstoke Nordic Ski Club)

Katia Lumb (Hollyburn Cross Country Ski Club)

MacKenzie McLean (Kimberley Nordic Ski Club)

Matthew Salmon (Strathcona Nordic Ski Club)

Maxine Forder (Hollyburn Cross Country Ski Club)

Mila Wittenberg (Whistler Nordic Ski Club)

Paige Latta (Sovereign Lake Nordic Club)

Philip-Maynard Davies ((Hollyburn Cross Country Ski Club)

Rachel Bates (Larch Hills Nordic Society)
Ross Lamon (Strathcona Nordic Ski Club)

Ryan Williams (Bulkley Valley Cross Country Ski Club)

Simon Blackie (Revelstoke Nordic Ski Club)

Travis Pete (Bulkley Valley Cross Country Ski Club)

BC TALENT SQUAD

Aiden Noble (Strathcona Nordic Ski Club) Alexa Hunter (Spud Valley Nordic Ski Club) Amelia Wells (Strathcona Nordic Ski Club) Calvin Hepburn (Larch Hills Nordic Society) Claire Van Bergeryk (Larch Hills Nordic Society) Connor Hobbs (Telemark Nordic Club) Damian Georgyev (Caledonia Nordic Ski Club) Emily Macleod (Revelstoke Nordic Ski Club) Emma Wong (Strathcona Nordic Ski Club) Emmy Stapff (Strathcona Nordic Ski Club) Fred Albrechtson (Nickel Plate Nordic Ski Club) Gabe Gledhill (Strathcona Nordic Ski Club) Gregor Graham (Telemark Nordic Club) Jaclyn Elliott (Revelstoke Nordic Ski Club) Jasmine Drolet (Black Jack Cross Country Ski Club) Kolibri Drobish (Revelstoke Nordic Ski Club) Lucy Elliot (Larch Hills Nordic Society) Lys Milne (Larch Hills Nordic Society) Maggie Beckner (Larch Hills Nordic Society) Maggie Rodwell (Larch Hills Nordic Society)

Marielle Ackermann (Kimberley Nordic Ski Club) Marlie Molinaro (Spud Valley Nordic Ski Club) Megan Hart (Larch Hills Nordic Society) Mia Recknell (Bulkley Valley Cross Country Ski Club) Michelle Kraetzer (Telemark Nordic Club) Natalie Wilkie (Larch Hills Nordic Society) Nathan Bishop (Hollyburn Cross Country Ski Club) Nelson Luxmoore (Revelstoke Nordic Ski Club) Quinn Morgan (Golden Nordic Ski Club) Sally Haaheim (Telemark Nordic Club) Sol Jacques (Nickel Plate Nordic Ski Club) Sophie Edney (Black Jack Cross Country Ski Club) Sophia Van Varseveld (Larch Hills Nordic Society) Stephen Lamon (Strathcona Nordic Ski Club) Stephen Moore (Larch Hills Nordic Society) Sydney Wilson (Kimberley Nordic Ski Club) Torin Andrews (Sovereign Lake Nordic Ski Club) Trond May (Larch Hills Nordic Society) Yohannes Vandenberg (Snow Valley Nordic Ski Club) Zoe Hallman (Bulkley Valley Cross Country Ski Club)

2015-16 YEAR END REPORT

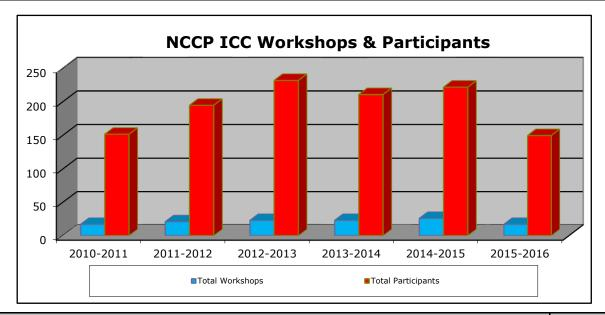


Cross Country BC
Coaching Development Program

Coaching Certification Statistics

NCCP Introduction to Community Coaching Workshops

	Date	Location	Learning Facilitator	#	of Participants	Male	Female
1	September 25-26	Revelstoke	Andrew Casey		5	0	5
2	October 2-3	Burns Lake	Travis Carter		7	3	4
3	October 16-17	Whistler	Andrea Stapff		13	3	10
4	October 16-17	Salmon Arm	Donna Flatman		9	9	0
5	November 6-7	Vancouver	Delores Franz Los		9	2	7
6	November 6-7	Kelowna	Jamie Stirling		13	3	10
7	November 6-7	Penticton	Morna Fraser		8	4	4
8	November 7-8	Fernie	Clark Weber		9	2	7
9	November 13-14	Rossland	Jerome Jang		8	3	5
10	November 20-21	Quesnel	Ann Quarterman		5	1	4
11	November 21-22	Invermere	Matt Smider		6	1	5
12	November 27-28	Golden	Ghislain de Laplante		8	3	5
13	November 27-28	Prince George	Colin Hamilton		8	4	4
14	January 2-3, 2016	Courtenay	Andrea Stapff		10	5	5
15	January 9, 2016	Whistler	Delores Franz Los		13	6	7
16	January 22, 2016	Fort St. John	Morna Fraser		9	6	3
17	January 30-31, 2016	Kamloops	Donna Flatman		10	3	7
				TOTALS:	150	58	92

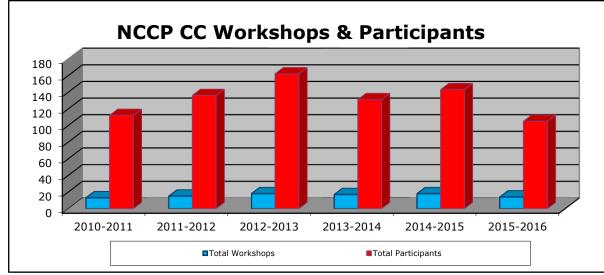


	2010-2011	2011-2012	2012-2013	2013-2014	2014-2015	2015-2016
Total Workshops	17	21	23	23	26	17
Total Participants	152	195	232	211	222	150

Coaching Certification Statistics (con't.)

NCCP Community Coaching Workshops

	Date	Location	Learning Facilitator	#	of Participants	Male	Female
1	Novembe4 20-21	Smithers	Travis Carter		6	4	2
2	November 27-29	Rossland	Ann Quarterman		11	4	7
3	November 27-29	Whistler	Kateri Mills		7	3	4
4	December 4-6	Penticton	Jerome Jang		9	4	5
5	December 4-6	Salmon Arm	Donna Flatman		10	6	4
6	December 4-6	Kimberley	Clark Weber		7	1	6
7	December 11-13	Kitimat	Travis Carter		4	1	3
8	December 11-13	Invermere	Clark Weber		5	2	3
9	January 8-10	Prince George	Alexander Douglas		6	3	3
10	January 15-17	Quesnel	Jamie Stirling		11	3	8
11	January 15-17	Revelstoke	Matt Smider		4	3	1
12	January 15-17	Vernon	Jessica Heyes		10	4	6
13	January 23-24	Fort St. John	Morna Fraser		9	6	3
14	January 29-31	Courtenay	Clark Weber		6	3	3
				TOTALS:	105	47	58



	2010-2011	2011-2012	2012-2013	2013-2014	2014-2015	2015-2016
Total Workshops	13	15	18	17	18	14
Total Participants	112	136	162	131	143	105

NCCP Community Coaching -AWAD Module

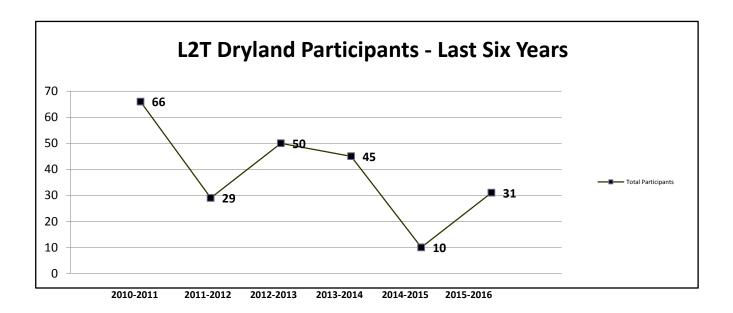
	Date	Location	Learning Facilitator	#	of Participants	Male	Female
1	October 2-3	Richmond	Tony Chin		4	0	4
2	December 9, 2015	Nelson	Tony Chin		3	0	3
				TOTALS:	7	0	7

	2010-2011	2011-2012	2012-2013	2013-2014	2014-2015	2015-2016
Total Workshops				1	2	2
Total Participants				6	5	7

Coaching Certification Statistics (con't.)

NCCP Competition Coaching Introduction - Learning to Train - Dryland

	Date	Location	Learning Facilitator	#	of Participants	Male	Female
1	Apr 24-26	Vancouver	Jessica Heyes		10	5	5
2	October 16-18	Vancouver	Maria Lundgren		8	6	2
3	October 23-25	Revelstoke	Jerome Jang		7	2	5
4	November 20-22	Prince George	Jessica Heyes		6	5	1
				TOTALS:	31	18	13

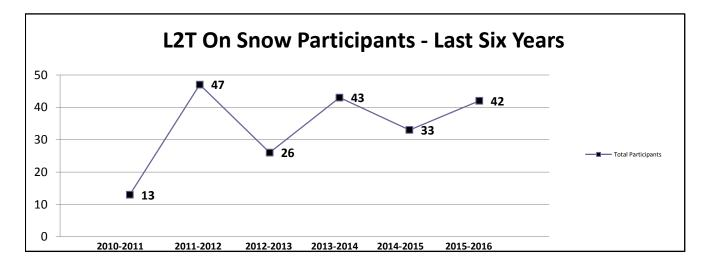


Year	2010-2011	2011-2012	2012-2013	2013-2014	2014-2015	2015-2016
Total Workshops	3	11	5	7	5	4
Total Participants	66	29	50	45	10	31

Coaching Certification Statistics (con't.)

NCCP Competition Coaching Introduction - Learning to Train - On-Snow

	Date	Location	Learning Facilitator		# of Participants	Male	Female
1	November 20-22	Vernon	Brian May		4	2	2
2	November 20-22	Whistler	Maria Lundgren		10	6	4
3	December 4-6	Smithers	Andrea Stapff		9	2	7
4	January 8-10	Fernie	Jamie Stirling		10	5	5
5	February 12-14	Prince George	Jessica Heyes		5	2	3
6	February 12-14	Revelstoke	Jamie Stirling		4	1	3
				TOTALS:	42	18	24



	2010-2011	2011-2012	2012-2013	2013-2014	2014-2015	2015-2016
Total Workshops	2	7	5	6	3	6
Total Participants	13	47	26	43	33	42

NCCP Competition Coaching Introduction - L2TDryland -AWAD Module

Date	Location	Learning Facilitator		# of Participants	Male	Female
			TOTALS:	0	0	0

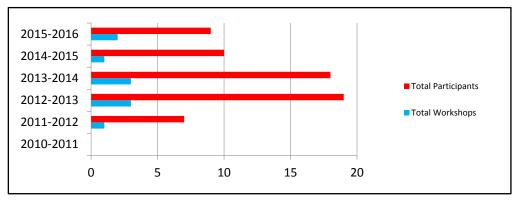
	2010-2011	2011-2012	2012-2013	2013-2014	2014-2015	2015-2016
Total Workshops				1	0	0
Total Participants				1	0	0

Coaching Certification Statistics (con't.)

NCCP Competition Coaching Introduction Advanced - Training to Train - Dryland

	Date	Location	Learning Facilitator		# of Participants	Male	Female
1	April 10-12	Whistler	Maria Lundgren		6	4	2
2	September 11-13	Whistler	Chris Manhard & Maria Lundgren		3	2	1
				TOTALS:	9	6	3
		2010-2011	2011-2012	2012-2013	2013-2014	2014-2015	2015-2016
Total	Workshops	0	1	3	3	1	2
Total	Participants	0	7	19	18	10	9

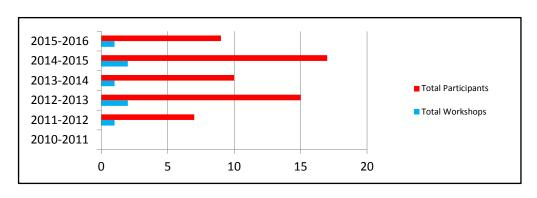
NCCP CCI Advanced (T2T Dryland)



NCCP Competition Coaching Introduction Advanced - Training to Train - On-Snow

	Date	Location	Learning Facilitator		# of Participants	Male	Female
1	November 20-22	Vernon	Chris Manhard		9	6	3
				TOTALS:	9	6	3
		2010-2011	2011-2012	2012-2013	2013-2014	2014-2015	2015-2016
Total	Workshops	0	1	2	1	2	1
Total	Participants	0	7	15	10	17	9

NCCP CCI Advanced (T2T On-Snow)



The Year at a Glance 2015 - 2016 Coaching Certification Statistics (con't.)

Special Clinics and Seminars

	Date	Location	Workshop	LF's	# of Participants	Male	Female
1	December 18-20	Prince George	Ski Preparation Workshop	Graham Maclean	13	8	5
				TOTALS:	13	8	5
		2010-2011	2011-2012	2012-2013	2013-2014	2014-2015	2015-2016
Total	Workshops	2	0	1	2	1	1
Total	Participants	27	0	12	20	11	13

NCCP Learning Facilitator Clinics

	Date	Location	Workshop	LF's	# of Participants	Male	Female
1	Sept 18-20	Kamloops	CC LF Training	Georgia Manhard & Maria Lundgren	4	1	3
				TOTALS:	4	1	3
		2010-2011	2011-2012	2012-2013	2013-2014	2014-2015	2015-2016
Total	Clinics	0	2	1	1	1	1
Total	Participants	3	5	6	10	6	4

Other: Out of Province NCCP training for BC Coaches

	Date	Location	Workshop	LF's	# of Participants	Male	Female
1	April 20-23	Canmore AB	L2C On-Snow		2	2	0
2	Oct 15-18	Whistler	L2C Dryland	Chris Manhard	11	8	3
3	November 27-28	Canmore AB	CCI-AWAD On-Snow		5	3	2
				TOTALS:	18	13	5
		2010-2011	2011-2012	2012-2013	2013-2014	2014-2015	2015-2016
Total	Workshops	0	0	0	3	1	3
Total	Participants	0	0	0	16	3	18

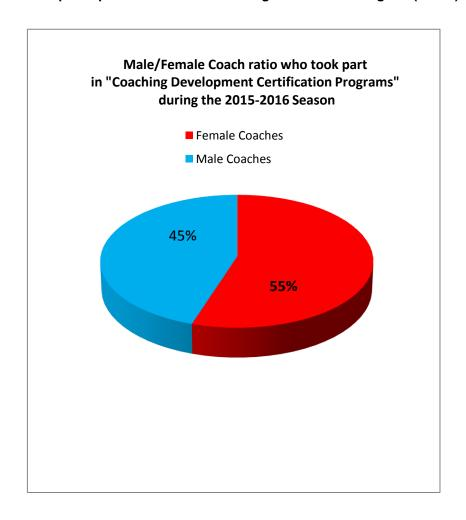
^{*} CCD-L2C-D: NCCP Competition Coaching Development - Learning to Compete Dryland Workshop

^{*} CCD-L2C-OS: NCCP Competition Coaching Development - Learning to Compete On Snow Workshop

^{*} CCI AWAD OS: NCCP Competition Coaching Introduction - Learning to Train On Snow AWAD Module

The Year at a Glance 2015-2016

A total of 375 coaches participated in National Coaching Certification Program (NCCP) workshops



The Year at a Glance 2015-2016

Regional Camp Program (including Provincial Coaching Experience - PCE assignments)

Date	CAMPS	Location	Coaches
May 1-4	Tech Regional Spring Camp	Strathcona, BC	Andrea Stapff
	Coast Region - VI		
May 14-18	May Snow Camp	Vernon, BC	Chris Manhard (HC)
			Maria Lundgren
			Adam Elliot
			Graham Maclean
			Sheila Corbett (PCE)
			Jake Weaver (PCE)
May 20-23	BC Para-Nordic Spring Snow Camp	Vernon, BC	Tony Chin (HC)
			Jamie Stirling
lune 4-7	CVTC Summer Camp	Whistler, BC	Chris Manhard (HC)
			Maria Lundgren
			Dudley Coulter
			David Morris (PCE)
			Ross McKinnon (PCE)
			Andrea Stapff (PCE)
uly 5-13	Haig Glacier Camp #1	Canmore, AB	Chris Manhard (HC)
			Adam Elliot
			Sheila Corbett (PCE)
			Frank Ackermann (PCE)
uly 22-27	Haig Glacier Camp #2	Canmore, AB	Graham Maclean (HC)
			Ghislain de Laplante (PCE)
uly 24-Aug 9	Sweden Camp	Sweden	Maria Lundgren
			Chris Manhard
Aug 30-Sept 6	CVTC Summer Camp	Whistler, BC	Chris Manhard (HC)
			Maria Lundgren
			Paul Shipley (PCE)
			Darren Derochie (PCE)
			Sheila Corbett (PCE)
			Graeme Moore (PCE)
Sept 3-6	August Dryland Camp	100 Mile House, BC	Graham Maclean (HC)
			Ross McKinnon (PCE)
			Randi Ostby (PCE)
			David Morris (PCE)
			Glen Stiven (PCE)
			Andrea Stapff (PCE)
Sept 11-13	Teck Regional Fall Dryland Camp	Courtenay, BC	Andrea Stapff
	Coast Region - VI		
Sept 11-13	Teck Regional Dryland Camp	Vernon, BC	Adam Elliot
	Okanagan Region		

Sept 16-20	Fall Dryland Camp	Revelstoke, BC	Chris Manhard (HC)
			Jack Weaver
			Graham Maclean
			Matt Smider (PCE)
			Abbigail May (PCE)
Sept 25-27	Teck Regional Dryland Camp	Kimberley, BC	Graham Maclean (HC)
	Kootenay Region		Frank Ackermann
Oct 2-4	Teck Regional Fall Dryland Camp	Whistler, BC	Jack Weaver
	Coast Region		Maria Lundgren
Oct 2-4	BC Para-Nordic Dryland Camp	Richmond, BC	Tony Chin (HC)
	BC PN		Jessica Heyes
Oct 9-11	Teck Regional Fall Dryland Camp Northern Region	Prince George, BC	Chris Manhard (HC)
Nov 11-15	Fall Snow Camp	Whistler, BC	Chris Manhard (HC)
	·	·	Maria Lundgren
			Jake Weaver
			Adam Elliot
			Graham McLean
			Brian May
			David Morris (PCE)
			Andrea Stapff (PCE)
			Trevor Embleton (PCE)
			Sarah Purslow (PCE)
			Dudley Coulter (PCE)
			Matt Smider (PCE)
			Bruce Granstrom (PCE)
			Suzy Beckner (PCE)
Nov 20-22	CCC Para-Nordic	Canmore, AB	Tony Chin (ACH)
	Development Camp		(,
Nov 27-29	Teck Regional Snow Camp	Vernon, BC	Adam Elliot
	Okanagan Region	•	
Nov 27-29	Teck Regional Snow Camp	Smithers, BC	Chris Werrell
	Northern Region		Maria Lundgran
Dec 4-6	Teck Regional Snow Camp	Golden, BC	Graham Maclean
	Kootenay Region		Ghislain de Laplante
Dec 4-6	Teck Regional Snow Camp	Whistler, BC	Maria Lundgran
	Coast Region		
Dec 26-29	Teck Regional Snow Camp	Mt Washington, BC	Andrea Stapff
	Coast Region - VI		
Jan 12-18	World Jr/U23 Championship Trials	Thunday Bay, ON	Chris Manhard
			Graham Maclean
Mar 17-26	National Championships	Whitehorse, YK	Chris Manhard (HC)
			Maria Lundgren
			Graham Maclean
			Lisa Perry (PCE)
			Graeme Moore (PCE)

2015-16 YEAR END REPORT



Cross Country BC
Officials Development Program

The Year at a Glance 2015-2016

Officials Technical Delegates / Advisors Statistics

2015-2016 Technical Delegates/Advisors for Sanctioned Events in BC

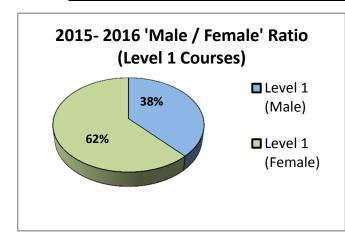
<u>EVENT</u>	<u>DATE</u>	LOCATION	TD/TA Assistant
Teck BC Cup	Jan.9-10, 2016	Vernon	Valerie Wootton
Reino Keski-Salmi Loppet	January 1, 2016	Salmon Arm	Sam Robbins
Teck BC Midget Championship	Jan. 23-24, 2016	Salmon Arm	Dirk Rohde
Teck BC Cup #2	February 6-7, 2016	Kamloops	Dirk Rohde
BC Winter Games	Feb. 25-28, 2016	Penticton	Jacqui Richards
Sigge's Payakentsut	Feb. 27-28, 2016	Callaghan Valley	Dan Miller
Teck BC Championship	March 4-6, 2016	Callaghan Valley	Delores Franz Los
Sovereign Lake Loppet	March 13, 2016	Vernon	Nancy Flood

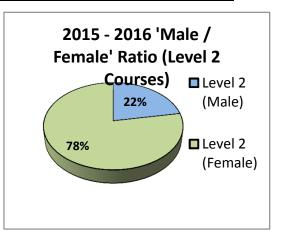
The Year at a Glance 2015-2016

Officials Courses Details

		2015-2016			
	Of	ficials Course	es		
<u>LEVEL</u>	<u>DATE</u>	LOCATION	CONDUCTO	<u>M / F</u>	<u>TOTAL</u>
Officials Level 1	October 24, 2015	Fernie	Jacqui Richards	4/3	7
Officials Level 1	November 14, 2015	Vancouver	Dirk Rohde	4/3	7
Officials Level 1	November 15, 2015	Rossland	Jacqui Richards	0/7	7
Officials Level 2	November 27-29, 2015	Rossland	Sharon Clarke	2/7	7
			TOTAL		28

2015 - 2016 Officials Courses 'Male / Female' Ratio





Officials Certification Statistics (with six year comparison)

Officials Level 1 Courses

	2010-11	2011-12	2012-13	2013-14	2014-15	2015-16
Total Courses	4	3	4	6	11	3
Total Participants	31	19	46	48	91	21

Officials Level 2 Courses

	2010-11	2011-12	2012-13	2013-14	2014-15	2015-16
Total Courses	1	0	0	3	1	1
Total Participants	6	0	0	26	9	7

Officials Level 3 Courses

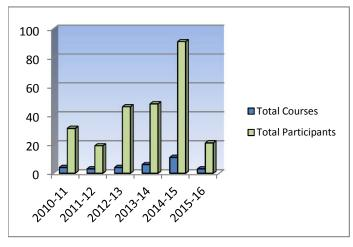
	2010-11	2011-12	2012-13	2013-14	2014-15	2015-16
Total Courses	0	0	0	1	0	0
Total Participants	1	1	0	3	0	0

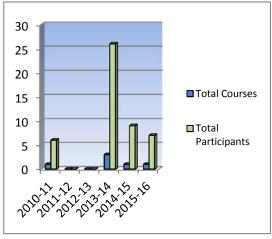
Officials TD Course and Special Seminars

	2010-11	2011-12	2012-13	2013-14	2014-15	2015-16
Total Courses	2	0	0	1	0	0
Total Participants	20	0	0	5	0	0

Officials Level 1 Courses 2015-2016

Officials Level 2 Courses 2015-20





CCC OFFICIALS CERTIFICATION

This program consists of five steps from entry level through to international level. It includes technical delegate, event management and course conductor training as well as standard training for officials.

Level 1

An eight hour course that provides an overview of what a cross country ski competition is all about. The focus is on the duties of minor officials for both 'Olympic' style (interval start, mass start, pursuit start, individual sprint, team sprint and relay) and 'Loppet' style (mass participation) competitions.

Course fee for CCBC members: \$80.00 Course fee for non-members: \$160.00

Level 2

A 16 hour course that prepares officials for leadership roles on a competition committee at club, provincial and most national level races, including the BC Cup Series, BC Winter Games and loppets. The course covers all official race formats, rules and regulations, rule interpretation, electronic timing, all aspects of the results system and volunteer management.

Course fee for CCBC members: \$100.00 Course fee for non-members: \$200.00

Level 3

This is a 3.5 day course. It is designed to prepare an official to (1) effectively structure, staff and manage a competition committee at provincial through national level competitions, (2) perform any 'major' official role at the National Championship level, (3) perform the role of a provincial Technical Delegate at a provincial and national level races and (4) have a good understanding of CCC/FIS

Please note the requirements for participation in Officials Certification Courses - levels 1 & 2. Course pre-requisites will be strictly enforced. For more information about course pre-requisites visit the CCBC website at: http://www.crosscountrybc.ca/officials-development

2015 - 16
YEAR END REPORT



Competitions

2016 TECK BC CUP SERIES AGGREGATE AWARDS

Pee	e Wee Boys - 2007	
1	Max Calkins	Larch Hills Nordic Society
2	Dawson Bond	Sovereign Lake Nordic Club
3	Mori Mayer	Telemark Nordic Club
Pee	Wee Boys - 2006	
1	Jonathan Breugem	Larch Hills Nordic Society
2	Ian Van Bergeyk	Larch Hills Nordic Society
3	Ben Milne	Larch Hills Nordic Society
Pee	Wee Girls - 2007	
1	Jeremia Bucher	Larch Hills Nordic Society
2	Ava Kwiatkowski	Overlander Ski Club
3	Jesse Atkinson-Trelenberg	Williams Lake CC Ski Club
Pee	Wee Girls - 2006	
1	Ruby Serrouya	Revelstoke Nordic Ski Club
2	Jasmin Filatow	Telemark Nordic Ski Club
3	n/a	n/a
Rar	 ntam Boys - 2005	
1	Mitchell Bond	Sovereign Lake Nordic Club
2	Eric Moore	Larch Hills Nordic Society
3	Justin Siever	Telemark Nordic Ski Club
Bar	ntam Boys - 2004	
1	Garrett Siever	Telemark Nordic Ski club
2	Kaden Kwiatkowski	Overlander Ski Club
3	Joshua Fiala	Caledonia Nordic Ski Club
Bar	ntam Girls - 2005	T
1	Emily Carelse	Larch Hills Nordic Society
2	Maeve Macleod	Revelstoke Nordic Ski Club
3	Hilary Vukadinovic	Larch Hills Nordic Society
Da:	atam Girls 2004	
1 1	ntam Girls - 2004 Samantha Vukadinovic	Larch Hills Nordic Society
2	Zara Bucher	Larch Hills Nordic Society
3	Abbey McLean	Black Jack CC Ski Club
ے	ADDES MICLEGII	DIACK JACK CC JKI CIUD

Mic	dget Boys -2003	
1	Trond May	Larch Hills Nordic Society
2	Damian Georgyev	Caledonia Nordic Ski Club
3	Gregor Grahan	Telemark Nordic Ski Club
Mic	dget Boys -2002	
1	Aiden Noble	Strathcona Nordic Ski Club
2	Stephen Lamon	Strathcona Nordic Ski Club
3	Stephen Moore	Larch Hills Nordic Society
	dget Girls - 2003	T
1	Julianne Moore	Larch Hills Nordic Society
2	Claire Van Bergeyk	Larch Hills Nordic Society
3	Lys Milne	Larch Hills Nordic Society
D.4:	d+ C:-l- 2002	
1	dget Girls - 2002 Marielle Ackermann	Kimberley Nordic Ski Club
2	Jasmine Drolet	Black Jack CC Ski Club
3	Maggie Beckner	Larch Hills Nordic Society
	iviaggie beckriei	Laren Tillis Northe Society
Juv	enile Boys -2001	
1	Cole Turner	Williams Lake CC Ski Club
2	Ian Oliphant	Sovereign Lake Nordic Club
3	Simon Blackie	Revelstoke Nordic Ski Club
Juv	enile Boys - 2000	
1	Remi Drolet	Black Jack CC Ski Club
2	Michael Murdoch	Whistler Nordic Ski Club
3	Konrad Van Varseveld	Larch Hills Nordic Society
Juv	enile Girls - 2001	
1	Mila Wittenberg	Whistler Nordic Ski Club
2	Julia Brown	Larch Hills Nordic Society
3	Rachel Bates	Larch Hills Nordic Society
		1
	enile Girls - 2000	
1	Alana Brittin	Revelstoke Nordic Ski Club
2	Elizabeth Elliot	Revelstoke Nordic Ski Club
3	Katia Lumb	Hollyburn CC Ski Club
1	ior Pous 1000	
Jun 1	ior Boys - 1999 Tallon Noble	Strathcona Nordic Ski Club
2	Travis Pete	Bulkley Valley CC Ski Club
3	David Bakker	Larch Hills Nordic Society
	David Dakkel	Earth Tims Notate Society
Jun	ior Boys - 1998	
1	Andrew Nash	Larch Hills Nordic Society
1	Hamish Woods	Bulkley Valley CC Ski club
3	Seth Van Varseveld	Larch Hills Nordic Society
	•	· · · · · · · · · · · · · · · · · · ·

Jun	ior Girls – 1999	
1	Rachel May	Larch Hills Nordic Society
2	Kaia Andal	Caledonia Nordic Ski Club
3	Anna Goodwin	Hollyburn Cross Country Ski Club
Jun	ior Girls - 1998	
1	Sage Robine	Black Jack CC Ski Club
2	Madeleine Ertel	Telemark Nordic Club
3	Alyssa Manhard	Overlander Ski Club
lur	 iior Men - 1996-1997	
1	Gareth Williams	Telemark Nordic Ski Club
2	Alexander Corbett	Larch Hills Nordic Society
3	David Walker	Telemark Nordic Ski Club
Jun	ior Women - 1996-1997	
1	Chiaki Yamamoto	Black Jack CC Ski Club
2	n/a	n/a
3	n/a	n/a
Op	en Men 20-29	
1	Thomas Hardy	Larch Hills Nordic Society
2	n/a	n/a
3	n/a	n/a
Ma	ster Men 40-49	
1	Brent Hobbs	Telemark Nordic Ski Club
2	n/a	n/a
3	n/a	n/a
Ma	ster Women 40-49	
1	Sheila Corbett	Larch Hills Nordic Society
2	n/a	n/a
3	n/a	n/a
N/A	ster Men 50-59	
1	Rupert Wong	Strathcona Nordic Ski Club
2	Chris Andrews	Sovereign Lake Nordic Ski Club
3	Alan Corbett	Larch Hills Nordic Society
	Alaii Corbett	Larch thiis Notule Society

2016 BC CHAMPIONSHIP CLUB TROPHY

The BC Championship Club Trophy recognizes the achievements of club teams at the BC Championships. Point totals for 2016 are as follows:

Club	Points	Rank
Larch Hills Nordic Society	135	1
Hollyburn Cross Country Ski Club	86	2
Revelstoke Nordic Ski Club	36	3
Strathcona Nordic Ski Club	34	4
Telemark Nordic Ski Club	31	5
UBC Nordic Ski Club	18	6
Whistler Nordics Ski Club	17	7
Nordic Racers	14	8
Sovereign Lake Nordic Club	11	9
Overlander Ski Club	10	10
Black Jack Cross Country Ski Club	9	11
Spud Valley Nordic Ski Club	9	11
Sea to Sky Nordic Ski Club	9	11
Williams Lake Cross Country Ski Club	7	14
Kimberley Nordic Ski Club	5	15
Caledonia Nordic Ski Club	4	16
Sun Peaks Nordic Club	3	17
Valhalla Hills Nordic Ski Club	1	18

Number of clubs that accumulated points at the BC Championships:

2015-16	18
2014-15	15
2013-14	14
2012-13	10
2011-12	16
2010-11	16
2009-10	12

2016 TECK BC MIDGET CHAMPIONSHIPS

The Teck BC Midget Championships Club Trophy recognizes the achievements of club teams at the Teck BC Midget Championships. Point totals for 2016 are as follows:

Team	Total Points	Rank
Larch Hills Nordic Society	290	1
Telemark Nordic Club	109	2
Hollyburn CC Ski Club	95	3
Revelstoke Nordic Ski Club	80	4
Strathcona Nordic Ski Club	67	5
Sovereign Lake Nordic Club	61	6
Caledonia Nordic Ski Club	47	7
Overlander Ski Club	34	8
Nelson Nordic Ski Club	26	9
Black Jack CC Ski Club	20	10
Toby Creek Nordic Ski Club	7	11
Williams Lake CC Ski Club	5	12
Fernie Nordic Ski Club	4	13
Sun Peaks Nordic Club	2	14
Whistler Nordic Ski Club	2	14

Best Technique Awards

Skate Classic

Dashe McCabe (Methow Valley Nordic Club-US)	Emily Macleod (Revelstoke Nordic Ski Club)
Jasmine Filatow (Telemark Nordic Club)	Kaelum Smith (Nelson Nordic Ski Club)
Julianne Moore (Larch Hills Nordic Society)	Katie Thielman (Larch Hills Nordic Society)
Naomi Swift (Strathcona Nordic Ski Club)	Nate Hardy (Sovereign Lake Nordic Club)
Ryan Goodwin (Hollyburn CC Ski Club)	Sebastien Parent (Canmore Nordic Ski Club-AB)

RACING ROCKS!

BC Club Participation in Racing Rocks!				
Sovereign Lake Nordic Club	150			
Cariboo Ski Touring Club	240			
Nechako Nordics	49			
Bulkley Valley CC Ski Club	75			
Omineca Ski Club	122			
Kimberley Nordic Ski Club	100			
Nelson Nordic Ski Club	50			
Telemark Nordic Ski Club	200			
Williams Lake CC Ski Club	70			
Hollyburn/Whistler Nordic/Sea to Sky/Spud Valley	150			
Fernie Nordic Society	100			
Black Jack CC Ski Club	100			

TOTAL: 1406

Racing Rocks! National Overview											
	2006-	2007-	2008-	2009-	2010-	2011-	2012-	2013-	2014-	2015-	Totals
	07	08	09	10	11	12	13	14	15	16	
AB	250	0	27	298	655	290	410	216	190	40	2376
ВС	427	503	307	608	710	920	1538	1477	1185	1406	9081
MB	77	94	0	75	100	100	108	153	143	75	925
NB	0	0	104	113	200	280	210	380	87	85	1459
NL	270	213	175	246	140	165	209	220	260	220	2118
NS	0	0	0	0	0	0	0	0	0	0	0
NWT	130	0	0	0	0	77	60	60	0	0	327
ON	268	440	493	169	570	460	150	190	601	200	3541
PE	0	0	0	0	0	0	0	0	0	0	0
QC	93	61	0	46	75	70	70	130	170	75	790
SK	108	0	0	0	205	130	35	0	18	60	556
YT	97	0	0	185	200	368	293	0	90	0	1233
	1720	1311	1106	1740	2855	2860	3083	2826	2744	2161	22406

CCC License Holders by Club								
Club	08-09	09-10	10-11	11-12	12-13	13-14	14-15	15-16
Arrow Lakes CC Ski Club	0	1	0	0	0	0	0	0
Black Jack CC Ski Club	9	10	13	13	12	10	10	12
Bulkley Valley CC Ski Club	10	7	12	6	7	6	8	14
Caledonia Nordic Ski Club	9	6	7	10	9	11	7	14
Golden Nordic Ski Club	3	3	3	1	0	0	0	3
Hills Nordic Ski Club	0	0	0	1	0	0	0	0
Hollyburn CC Ski Club	15	12	15	17	27	27	30	21
Kimberley Nordic Ski Club	5	7	6	5	6	4	5	6
Larch Hill Nordic Society	10	11	16	17	21	18	16	36
Nechako Nordics Ski Club	0	0	1	1	2	2	2	0
Nelson Nordic Ski Club	4	5	2	2	1	0	0	0
Nickel Plate CC Ski Club	1	1	0	0	1	0	0	3
Nordic Racers Ski Club	8	12	7	1	9	6	5	3
Omineca Ski Club	8	7	5	0	0	0	0	1
100 Mile Nordic Ski Society	1	1	2	2	3	1	1	1
Overlander Ski Club	1	3	7	5	8	9	9	5
Revelstoke Nordic Ski Club	0	2	5	11	7	5	9	16
Sea to Sky Nordic Ski Club	0	0	0	0	0	0	0	1
Snow Valley Nordic Ski Club	0	0	0	0	0	0	0	0
Sovereign Lake Nordic Club	30	19	14	8	11	10	17	20
Spud Valley Nordic Ass'n	1	0	0	0	0	2	3	1
Strathcona Nordic Ski Club	16	14	16	12	20	9	11	21
Sun Peaks Nordic Club	0	0	0	0	0	0	0	1
Telemark Nordic Club	7	7	11	10	13	8	12	23
UBC Nordic Ski Club	3	6	8	7	6	0	6	0
Whistler Nordic Ski Club	1	2	5	8	11	10	7	4
Williams Lake Nordic Ski Club	0	0	0	0	0	0	0	1
Total	142	136	155	137	174	138	158	207

CCC License Holders by Province											
Division	05-06	06-07	07-08	08-09	09-10	10-11	11-12	12-13	13-14	14-15	15-16
AB	109	137	144	150	140	184	172	190	189	171	251
ВС	92	122	146	142	136	155	137	174	141	158	207
MB	6	16	19	16	22	22	20	23	25	31	23
NB	7	11	6	6	11	14	13	6	12	18	26
NL	8	13	18	15	24	19	16	18	29	21	21
NS	8	10	4	1	8	14	10	10	10	11	6
NT	11	21	12	11	18	12	10	10	16	16	22
ON	242	249	245	285	260	298	299	312	287	285	316
PE	3	2	1	0	0	0	0	0	0	0	0
QC	147	184	206	210	194	189	224	207	206	237	276
SK	12	30	17	13	13	21	20	22	25	23	24
YT	20	19	18	20	36	23	22	23	21	23	45
Total	665	814	836	869	862	951	943	995	961	994	1217

	CROSS COUNTRY BC NUMBER OF PARTICIPANTS IN 2015-2016 COMPETITIONS						
DATE	EVENT	LOCATION		Olympic Style	Loppet Style		
Nov. 29	Teck Coast Cup #1	Callaghan Valley		155			
Dec.12	Haywood Nor Am	Vernon	Day One	279			
Dec.13	,		Day Two	308			
Jan. 2	Teck Okanagan Cup #1	Revelstoke		240			
Jan. 2	BC Winter Games Trials - Zones 3, 4, 5	Callaghan Valley		13			
Jan. 2	BC Winter Games Trials - Zone 8	Prince George		12			
Jan. 2	BC Winter Games Trials - Zone 6	Mt. Washington		56			
Jan. 2	Teck Kootenay Cup #1 & 2, BC Winter Games Trials - Zone 1	Kimberley	Day One	137			
Jan. 3		1	Day Two	114			
Jan. 3	Teck Northern Cup #1, BC Winter Games Trials - Zone 7	Smithers		54			
Jan. 9	Teck BC Cup #1	Vernon	Day One	312			
Jan.10		1 2 1 1 2 1	Day Two	356			
Jan.10	Kookaburra Loppet	Sun Peaks	24,	333	67		
Jan. 16	Reino Keski Salmi Loppet	Salmon Arm			468		
Jan. 16	Snow Valley Open	Kitimat	1	70	.00		
Jan. 17	Teck Kootenay Cup #3	Nelson	<u> </u>	60			
Jan. 23	Hallis Lake Loppet	Quesnel	1	- 55	85		
Jan. 23	Teck BC Midget Championships	Salmon Arm	Day One	218	- 00		
	Teck BC Midget Championships	Saiiiioii Aiiii					
Jan. 24	T 1 1 1 1 1 1 1 1 1 1 1 1 1 1 1 1 1 1 1	1.	Day Two	206			
Jan. 30	Teck Kootenay Cup #4/Toby Creek Loppet	Invermere		203			
Jan. 31	Toby Creek Loppet	Invermere			134		
Jan. 30	Teck Coast Cup #2	Callaghan Valley		217			
Jan. 30	Teck Okanagan Cup #2	Kelowna		195			
Jan. 31	Teck Coast Cup #3	Callaghan Valley		256			
Jan. 31	Teck Northern Cup #2	Burns Lake		90			
Jan. 31	Kelowna Apple Loppet	Kelowna			162		
Feb. 6	Nickel Plate Loppet	Penticton			89		
Feb. 6	Teck BC Cup #2	Kamloops	Day One	293			
Feb. 7			Day Two	267			
Feb. 6	Huckleberry Loppet	Golden	Day One		144		
Feb. 7			Day Two		103		
Feb. 13	Teck Kootenay Cup #5	Fernie		82			
Feb. 13	Jesse4Kids Tips Up Cup	Vernon		90			
Feb. 13	Cascade Cup Loppet	Manning Park			34		
Feb. 13	Teck Coast Cup #4 & 5	Mt. Washington	Day One	94			
Feb. 14			Day Two	79			
Feb. 14	Chris Dahlie Open	Smithers		67			
Feb. 19	Teck Northern Cup 3&4/Nor Am/Western Cdn Championships	Prince George	Day One	215			
Feb. 20			Day Two	256			
Feb. 21			Day Three	255			
Feb. 20	Moose Marathon	Kitimat			72		
Feb. 21	Spud Valley Loppet	Pemberton			120		
Feb. 26	BC Winter Games	Penticton	Day One	67			
Feb. 27			Day Two	65			
Feb. 28			Day Three	64			
Feb. 27	Sigge's Payakentsut	Callaghan Valley			378		
Feb. 27	Holy Cow Loppet	Sun Peaks			82		
Feb. 27	Black Jack Loppet	Rossland			102		
Feb. 27	Teck Northern Cup #5	Vanderhoof		57			
Feb. 28	Teck Kootenay Cup #6	Rossland		104			
Feb. 28	The Lakes Loppet	Burns Lake		1	45		
Mar. 4	Teck BC Championships	Callaghan Valley	Day One	259			
Mar. 5	Total Solution (Special Soluti	Januaghan valiey	Day Two	313			
Mar. 6			Day Three	354			
Mar. 13	Sovereign Lake Loppet	Vernon	24, 111100	307	174		
Mar. 13	Wetzin'kwa Loppet	Smithers	1		165		
Mar. 13	Spirit of the Rivers Loppet	Prince George	†	+	86		
	IODIII OI IIIC I (IVCIO EUDDE)	I THICE OCCIDE	•	1	50		
Mar. 27	Whistler Olympic Park Loppet	Callaghan Valley	Cancelled				

Total Number of Participants in Olympic Style Races		6532	
Total Number of Participants in Loppet Style Events			2633
Comparison of Previou	s Years Statistics:		
•	2014/15	6144	2027
	2013/14	6031	3050
	2012/13	6196	2109
	2011/12	5895	2706
	2010/11	5382	2081
	2009/10	4566	2595
	2008/09	7040	2355
	2007/08	5711	2339
	2006/07	4593	2074
	2005/06	4516	731
	2004/05	3758	2805
	2003/04	3959	2166
	2002/03	4573	3278
	2001/02	4077	3115
	2000/01	3633	2917
	1999/00	4428	2764
	1998/99	3144	2238

2015-16 YEAR END REPORT



Cross Country BC Financials

CROSS COUNTRY BC PROJECTED FINANCIAL STATEMENT, 2015-16

March 31/16

Revenues

BC Government Grants Contribution Agreement Other (BCSPP, etc.)	232,389 16,235	248,624
CCBC Programs Athlete Development Competitions Coaching Development Officials Development Club Development	202,711 13,505 39,908 3,326 0	259,451
Marketing & Fundraising BC Gaming Commission Membership Fees Donations CCC Grants (PWAD) Other		117,917 56,500 142,386 0 5,950 1,704
Total Revenues		\$ 832,532
Total Revenues <u>Expenses</u>		\$ 832,532
	483,059 49,934 2,559 27,859 27,716 18,104	\$ 832,532 609,232
Expenses Programs Athlete Development Coaching Development Officials Development Competitions Sport Promotion/Marketing	49,934 2,559 27,859 27,716	,

CROSS COUNTRY BC BUDGET, 2016-17

A ₁	pril	1/	1	6
	~	-,	-	\sim

Revenue	
---------	--

Government Support		268,600
Provincial Government Grants	243,600	
BCSPP	25,000	
CCBC Programs		212,800
Athlete Development	161,900	
Coaching Development	42,700	
Officials Development	5,500	
Club Development	0	
Competitions	2,700	
Marketing & Fundraising	,	83,000
BC Gaming Commission		86,500
Membership Fees		304,000
Donations		22,000
CCC PN Grant		7,000
Other		1,000
Total Revenues		\$984,900
Total Revenues Expenses		\$984,900
<u>Expenses</u>		
Expenses Programs	364.300	\$984,900 488,600
Expenses Programs Athlete Development	364,300 52,900	
Expenses Programs Athlete Development Coaching Development	52,900	
Expenses Programs Athlete Development Coaching Development Officials Development	52,900 8,500	
Expenses Programs Athlete Development Coaching Development Officials Development Club Development	52,900 8,500 27,000	
Expenses Programs Athlete Development Coaching Development Officials Development Club Development Competitions	52,900 8,500 27,000 11,000	
Expenses Programs Athlete Development Coaching Development Officials Development Club Development Competitions Marketing / Communications	52,900 8,500 27,000	488,600
Expenses Programs Athlete Development Coaching Development Officials Development Club Development Competitions	52,900 8,500 27,000 11,000	488,600 264,000
Expenses Programs Athlete Development Coaching Development Officials Development Club Development Competitions Marketing / Communications Administration (staff, insurance) Donations	52,900 8,500 27,000 11,000	488,600 264,000 2,000
Expenses Programs Athlete Development Coaching Development Officials Development Club Development Competitions Marketing / Communications Administration (staff, insurance) Donations Membership Fees	52,900 8,500 27,000 11,000	264,000 2,000 166,000
Expenses Programs Athlete Development Coaching Development Officials Development Club Development Competitions Marketing / Communications Administration (staff, insurance) Donations	52,900 8,500 27,000 11,000	488,600 264,000 2,000

Financial Statements of

CROSS COUNTRY BC

Year ended March 31, 2016



KPMG LLP 200-206 Seymour Street Kamloops BC V2C 6P5 Canada Telephone (250) 372-5581 Fax (250) 828-2928

INDEPENDENT AUDITORS' REPORT

To the Directors of Cross Country BC

We have audited the accompanying financial statements of Cross Country BC, which comprise the statement of financial position as at March 31, 2016, the statements of operations, changes in net assets and cash flows for the year then ended, and notes, comprising a summary of significant accounting policies and other explanatory information.

Management's Responsibility for the Financial Statements

Management is responsible for the preparation and fair presentation of these financial statements in accordance with Canadian accounting standards for not-for-profit organizations, and for such internal control as management determines is necessary to enable the preparation of financial statements that are free from material misstatement, whether due to fraud or error.

Auditors' Responsibility

Our responsibility is to express an opinion on these financial statements based on our audit. We conducted our audit in accordance with Canadian generally accepted auditing standards. Those standards require that we comply with ethical requirements and plan and perform the audit to obtain reasonable assurance about whether the financial statements are free from material misstatement.

An audit involves performing procedures to obtain audit evidence about the amounts and disclosures in the financial statements. The procedures selected depend on our judgment, including the assessment of the risks of material misstatement of the financial statements, whether due to fraud or error. In making those risk assessments, we consider internal control relevant to the entity's preparation and fair presentation of the financial statements in order to design audit procedures that are appropriate in the circumstances, but not for the purpose of expressing an opinion on the effectiveness of the entity's internal control. An audit also includes evaluating the appropriateness of accounting policies used and the reasonableness of accounting estimates made by management, as well as evaluating the overall presentation of the financial statements.

We believe that the audit evidence we have obtained in our audit is sufficient and appropriate to provide a basis for our audit opinion.



Page 2

In our opinion, the financial statements present fairly, in all material respects, the financial position of Cross Country BC as at March 31, 2016, and its results of operations, its changes in net assets, and its cash flows for the year then ended in accordance with Canadian accounting standards for not-for-profit organizations.

Report on Other Legal and Regulatory Requirements

As required by the Society Act (British Columbia), we report that, in our opinion, the accounting principles in Canadian accounting standards for not-for-profit organizations have been applied on a basis consistent with that of the preceding year.

Chartered Professional Accountants

KPMG ILP

July 26, 2016

Kamloops, Canada

Statement of Financial Position

March 31, 2016, with comparative information for 2015

		2016		2015
Assets				
Current assets:				
Cash	\$	155,030	\$	188,872
Restricted cash - gaming (note 2)		263		297
Accounts receivable		43,649		50,798
Inventories Prepaid expenses and deposits		68,764 9,269		81,686 855
Short-term investments (note 3)		100,180		000
Ghort term investments (note 6)		377,155		322,508
Capital assets (note 4)		7,242		9,719
	\$	384,397	\$	332,227
Accounts payable and accrued liabilities (note 5) Deferred revenue	\$	92,985 65,000 157,985	\$	65,826 - 65,826
Net assets: Unrestricted		219,170		256,682
Invested in capital assets (note 4)		7,242		9,719
		226,412		266,401
Commitments (note 6) Contingency (note 7)				
	\$	384,397	\$	332,227
See accompanying notes to financial statements. On behalf of the Board:				
on bondi of the board.				
Directors				Directors

Statement of Operations

Year ended March 31, 2016, with comparative information for 2015

		2016		2015
Revenues:				
Programs	\$	258,541	\$	205,175
Grant revenue	Ψ	232,389	Ψ	232,989
Sports development grants		123,655		158,180
Memberships		143,052		158,207
BC Gaming Commission		56,500		75,310
Marketing and fundraising		12,900		14,665
Donations		5,017		- 1,000
Other revenue		1,704		648
Other revenue		1,701		0.10
		833,758		845,174
Expenses:				
Administration		201,126		157,141
Administration centre		45,998		57,517
Athlete development		321,958		313,128
Coaches		172,523		143,975
Coaching development		58,265		45,958
Competitions		35,523		21,045
Division		998		-
Officials development		2,559		8,231
Sport promotion		32,320		31,577
		871,270		778,572
(Deficiency) excess of revenues over expenses before the				
undernoted		(37,512)		66,602
Other expenses:				
Amortization of capital assets		2,477		3,743
(Deficiency) excess of revenues over expenses	\$	(39,989)	\$	62,859

See accompanying notes to financial statements.

Statement of Changes in Net Assets

Year ended March 31, 2016, with comparative information for 2015

	U	nrestricted	Invested in oital assets	2016	2015
Net assets, beginning of year	\$	256,682	\$ 9,719	\$ 266,401	\$ 203,542
Excess (deficiency) of revenues over expenses		(37,512)	(2,477)	(39,989)	62,859
Net assets, end of year	\$	219,170	\$ 7,242	\$ 226,412	\$ 266,401

See accompanying notes to financial statements.

Statement of Cash Flows

Year ended March 31, 2016, with comparative information for 2015

	2016					
Cash provided by (used in):						
Operating activities:						
(Deficiency) excess of revenues over expenses Items not involving cash:	\$ (39,989)	\$	62,859			
Amortization	2,477		3,743			
	(37,512)		66,602			
Changes in non-cash operating working capital:						
Accounts receivable	7,149		20,224			
Inventories	12,922		(13,916)			
Prepaid expenses and deposits	(8,414)		2,502			
Accounts payable and accrued liabilities	27,159		(53,478)			
Deferred revenue	65,000					
	66,304		21,934			
Investing activities:						
Purchase of short-term investments	(100,180)					
(Decrease) increase in cash	(33,876)		21,934			
Cash, beginning of year	189,169		167,235			
Cash, end of year	\$ 155,293	\$	189,169			
Cash consists of:						
Cash	\$ 155,030	\$	188,872			
Restricted cash	263		297			
	\$ 155,293	\$	189,169			

See accompanying notes to financial statements.

Notes to Financial Statements

Year ended March 31, 2016

Cross Country BC (the "Association") is a not-for-profit organization incorporated under the Societies Act of British Columbia and accordingly is exempt from income tax under provisions of the Income Tax Act provided certain requirements of the Income Tax Act are met. It is not a registered charity that can issue tax receipts. Its purpose is to provide provincial programming for the continuous development of cross-country skiing programs, recreational through to competitive, to a broad cross section of the community.

1. Significant accounting policies:

The financial statements are prepared in accordance with Canadian Accounting Standards for Not-For-Profit Organizations in Part III of the CPA Canada Handbook. The Association's significant accounting policies are as follows:

(a) Fund accounting:

The Association reports its activities on a fund accounting basis. A fund is determined for the purpose of carrying on specific activities or attaining certain objectives in accordance with special regulations, restrictions or limitations. Each fund has its own statement of net assets which presents the results of operations for the fund. The statement of financial position of the Association includes the assets, liabilities and net assets of all funds presented in the financial statements.

(b) Revenue recognition:

The Association follows the deferral method of accounting for contributions which include donations and government grants.

Contributions that are unrestricted are recorded as revenue when received or receivable if the amount to be received can be reasonably estimated and collection is reasonably assured. Government grants approved but not received at the end of an accounting period are accrued. Restricted contributions are recognized in revenue in the period in which the expenses relating to the project are incurred.

Revenue from memberships and events are recognized when the services are provided or the goods are sold.

(c) Cash and cash equivalents:

Cash and cash equivalents consist of cash and investments in money market or other short-term instruments or investments with a maturity of less than 90 days. Instruments which have a maturity greater than 90 days are presented as short term or long term investments accordingly.

Cash which is restricted for a specific purpose has been segregated from cash and/or cash equivalents.

Notes to Financial Statements (continued)

Year ended March 31, 2016

1. Significant accounting policies (continued):

(d) Capital assets:

Purchased capital assets are recorded at cost. Contributed capital assets are recorded at fair value at the date of contribution. Repairs and maintenance costs are charged to expenses. Betterments which extend the estimated life of an asset are capitalized. When a capital asset no longer contributes to the Association's ability to provide services, its carrying amount is written down to its residual value with no reversals of such write downs in subsequent periods.

Capital assets are amortized using the following methods and annual rates:

Asset	Basis	Rate
Vehicles	Declining balance	25%
Furniture and equipment	Straight-line	5 years

(e) Inventories:

Inventories are measured at the lower of cost and replacement cost. The Association uses the average cost formula for all inventories of the Association. Inventories are written down to their net realizable values when the cost of the inventories is not estimated to be recoverable. When circumstances which previously caused inventories to be written-down no longer exist the previous impairment is reversed.

(f) Use of estimates:

The preparation of the financial statements in accordance with Not-for-Profit Standards requires management to make estimates and assumptions that affect the reported amounts of assets and liabilities and disclosure of contingent assets and liabilities at the date of the financial statements and the reported amounts of revenue and expenses during the year. Actual results could differ from those estimates. These estimates are reviewed periodically, and, as adjustments become necessary, they are reported in the statement of operations in the year in which they become known.

Notes to Financial Statements (continued)

Year ended March 31, 2016

1. Significant accounting policies (continued):

(g) Financial instruments:

Financial instruments are recorded at fair value on initial recognition. Freestanding derivative instruments that are not in a qualifying hedging relationship and equity instruments that are quoted in an active market are subsequently measured at fair value. All other financial instruments are subsequently recorded at cost or amortized cost, unless management has elected to carry the instruments at fair value. The Association has not elected to carry any such financial instruments at fair value.

Transaction costs incurred on the acquisition of financial instruments measured subsequently at fair value are expensed as incurred. All other financial instruments are adjusted by transaction costs incurred on acquisition and financing costs, which are amortized using the straight-line method.

Financial assets are assessed for impairment on an annual basis at the end of the fiscal year if there are indicators of impairment. If there is an indicator of impairment, the Association determines if there is a significant adverse change in the expected amount or timing of future cash flows from the financial asset. If there is a significant adverse change in the expected cash flows, the carrying value of the financial asset is reduced to the highest of the present value of the expected cash flows, the amount that could be realized from selling the financial asset or the amount the Association expects to realize by exercising its right to any collateral. If events and circumstances reverse in a future year, an impairment loss will be reversed to the extent of the improvement, not exceeding the initial carrying value.

(h) Contributed services:

A substantial number of volunteers contribute a significant amount of their time each year to the Association. Due to the difficult nature in determining a fair value for these services, they are not recognized in the financial statements.

2. Gaming activities:

Revenue earned from the Community Gaming grant is used to purchase goods and services required to provide the various programs offered by the Association during the year. As at March 31, 2016, the gaming funds that have yet to be expended are \$nil (2015 - \$nil).

Funds held in the Association's gaming account are restricted for these future programs, and have therefore been classified as restricted cash. The balance in this account at March 31, 2016 is \$263 (2015 - \$297).

Notes to Financial Statements (continued)

Year ended March 31, 2016

3. Short-term investments:

	2016	2015
Guaranteed Investment Certificates	\$ 100,180	\$ -

All investments are Guaranteed Investment Certificates and interest is accrued to date. Fair market value equals cost.

4. Capital assets:

			2016	2015
	Cost	Accumulated amortization	Net book value	Net book value
Furniture and equipment Vehicles	\$ 40,815 53,462	\$ 40,815 46,220	\$ - 7,242	\$ 63 9,656
	\$ 94,277	\$ 87,035	\$ 7,242	\$ 9,719

5. Accounts payable and accrued liabilities:

Included in accounts payable and accrued liabilities are government remittances payable of \$443 (2015 - \$364), which includes amounts payable for payroll related taxes & worker's safety insurance premiums.

6. Commitments:

The Association leases premises under two lease agreements under various lease terms. Minimum lease payments are as follows:

2017 2018 2019	\$ 21,081 18,606 3,101
2010	3,101

Notes to Financial Statements (continued)

Year ended March 31, 2016

7. Contingency:

From time to time the Association is brought forth as defendant in various lawsuits. The Association reviews its exposure to any potential litigation for which it would not be covered by insurance and assesses whether a successful claim against the Association would materially affect the financial statements of the Association. The Association is not aware of any claims brought against it that if not defended successfully would result in a material change to these financial statements.

8. Financial risks and concentration of risk:

(a) Credit risk:

The maximum credit risk exposure for all of the Association's current financial assets is the carrying value of those assets.

(b) Liquidity risk:

Liquidity risk is the risk that the Association will be unable to fulfil its obligations on a timely basis or at a reasonable cost. The Association manages its liquidity risk by monitoring its operating requirements. The Company prepares budget and cash forecasts to ensure it has sufficient funds to fulfills its obligations. There has been no significant change to the risk exposures from 2015.

9. Economic dependence:

A significant portion of the Association's revenue is derived from direct and indirect funding from the Province of British Columbia and the Federal Government. In 2016, these revenues represented 37% (2015 - 39%) of total revenue.

10. Comparative information:

Certain comparative figures, including membership revenue and division expenses, have been reclassified from those previously presented to conform to the presentation of the 2016 financial statements.



Ministry of Community, Sport and Cultural Development

Cross Country BC is the Provincial Sport Organization for cross country skiing within the province of British Columbia.

We gratefully acknowledge the financial support of the Province Of British Columbia through the Ministry of Community, Sport and Cultural Development, with the support of viaSport British Columbia